Agenda Item No. _____

DATE SUBMITTE	D
---------------	---

DATE ACTION REQUIRED

SUBMITTED BY

Г

01/30/18 COMMUNITY DEVELOPMENT DIRECTOR

02/01/18

COUNCIL ACTION PUBLIC HEARING REQUIRED RESOLUTION



ORDINANCE 1ST READING ORDINANCE 2ND READING CITY CLERK'S INITIALS

IMPERIAL CITY COUNCIL AGENDA ITEM

SUBJECT: DI	SCUSSION/ACTION:			
1.A	Approval to terminate Cambria Park S	ite constructio	on contract with	n VR Cambria Inc.
2.4	Autorization to seek bids.			
DEPARTMENT INVOLV	VED: COMMUNITY DEVELOPME	NT DEPARTM	IENT	
BACKGROUND/SUMM	ARY:			
The City currently has a Ranch Subdivision.	an agreement with VR Cambria, Inc. in re	gards to consti	ruction for Camb	ria Park at Victoria
Industrial Relations (D)	Imstances, such as, the developer/contract IR); The City requests to terminate the con- s authorization to seek bids for remaining	ntract with VR	Cambria Inc. for	
FISCAL IMPACT:			ADMIN Finan SERVICES SIGN INITIALS	noe VB
STAFF RECOMMENDA contract and requests at	TION: Staff recommends to termination to seek bids.	ate the	DEPT. INITIALS	OM
MANAGER'S RECOMM	IENDATION:		CITY MANAGER's INITIALS Office	
MOTION:				
SECONDED: AYES:		APPROVED DISAPPROVE	() ED ()	REJECTED () DEFERRED ()
NAYES:				
ABSENT:		REFERRED T	0:	

ш
SIT
S
R
PA
4
-
$\overline{\sim}$
BRI

DATE: 1/11/2018 11:16

Description	Subcontractor	Date	Check #	Victoria Homes	City of Imperial to Complete	Contract Amount
Building Permit	City of Imperial	9/11/2017	2165	\$149.46	\$0.00	
Legal Fees	McLeod Law Group	9/26/2017	2201	\$2,595.00	\$0.00	
Legal Fees	McLeod Law Group	9/6/2017	2162	\$1,505.20	\$0.00	
Legal Fees	McLeod Law Group	3/14/2017	1853	\$600.00	\$0.00	
Water Calculation Plans	Executive Landscape Inc.	6/13/2017	2013	\$500.00	\$0.00	
Property Taxes	Imperial County	4/10/2017	1885	\$245.68	\$0.00	
IID Electric Meter	IID	2/21/2017	1799	\$950.00	\$0.00	
IID Temp. Meter	DII	10/18/2017 Credit Card	Credit Card	\$915.00	\$0.00	
Temp Power	Power Plus	1/23/2017	1748	\$1,115.00	\$0.00	
Playground Equip. & Install	Kompan	12/28/2016	1693	\$66,951.08	\$68,278.92	\$135,230.00
Bathroom	CXT	12/5/2017		\$48,557.89	\$21,442.11	\$70,000.00
Soils Testing	LandMark			\$1,700.00	\$5,570.00	\$7,270.00
Underground wet utilities	Radco Inc.			\$5,850.00	\$23,500.00	\$29,350.00
Electric Panel	Tom Watson Inc.			\$5,250.00	\$0.00	\$5,250.00
Connect bathroom plumb.	Sid Blackman Inc.			\$5,000.00	\$5,199.00	\$10,199.00
Surveyir.g	DD&E			\$0.00	\$3,570.00	\$3,570.00
Landscape Plans	DD&E			\$6,500.00	\$0.00	
Supervision	Victoria Homes			\$17,376.29	\$0.00	
Landscape Park Site	Executive Landscape Inc.			\$0.00	\$81,367.00	\$81,367.00
Ruff Grading	Radco Inc.			\$0.00	\$6,500.00	\$6,500.00
Playgorund Bark	Executive Landscape Inc.			\$0.00	\$8,666.00	\$8,666.00
Temp Fence	Power Plus			\$0.00	\$1,528.80	\$1,528.80
Concrete Flatwork	Verdugo Concrete			\$0.00	\$23,168.00	\$23,168.00
Lighting	Tom Watson Inc.			\$0.00	\$23,800.00	\$23,800.00
Supervision				\$0.00	\$25,000.00	
Contingency				\$0.00	\$51,426.00	
			Total	\$165,760.60	\$349,015.83	\$405,898.80


LANDSCAPE CONSTRUCTION D CAMBRIA PARK AT VICTORIA RA h-23,00 2510 USTON Date 12 17 22 14 16 18 19 21 23 A start of the start N VICINTY MAP NOT TO SCALE 93 38 87 89 9Z GENERAL NOTES 85 88 NO SCALE 83 82 81 80 79 78 77 84 CONTRACTOR SHALL NOTIFY UNDERGROUND SERVICE ALERT (800) 422-4133 BEFORE START OF CONSTRUCTION (2 WORKING DAYS OR VICTORIA RANCH 0 48 HOURS, IS DE ORE START OF CONTROLLED TO THE TOTAL OF A HOURS, CONTRACTOR SHALL VERTIFY EXISTING LOCATION OF UTILITIES AS NECESSARY TO PROTECT IN PLACE. CONTRACTOR SHALL NOTIFY CITY UPON COMPLETION OF WORK, CONTRACTOR SHALL NOTIFY CITY UPON COMPLETION OF WORK, CONTRACTORS ON THE OWNER AND PROVIDE PROOF OF CERTIFICATION UPON REQUEST. THIS POLICY SHALL NOT LAPSE OR BE CANCELED AT ANY TIME DURING PROJECT CONSTRUCTION. Q ANT R A STATE A 6 Ø OR BE CANCELED AT ANY TIME DURING PROJECT CONSTRUCTION. THE CONTRACTOR AGREES TO HOLD THE OWNER, THE CITY, AND THE LANDSCAPE ARCHTECT HARMLESS FROM ANY CLAIMS ARISING OUT OF HIS OPERATIONS OR THE OPERATIONS OF ANY OF HIS SUB CONTRACTORS, MATERIALS, SUPPLIERS OR AGENTS, THESE CONTRACTOR DRAWINGS AND SPECIFICATIONS REPRESENT THE FINSHED CONSTRUCTION AND DO NOT INDICATE METHODS, PROCEDURES, OR SEQUENCE OF CONSTRUCTION, ALL LOCAL, MUNICPAL, AND STATE LAWS AND REGULATIONS GOVERNING OR RELATING TO ANY PORTION OF THIS WORK ARE CONSIDERED TO BE INCORPORATED INTO AND MADE A PART OF THESE SPECIFICATIONS. S) 57 53 64 65 4 63 94 51 54 66 75 CURSIDERED TO BE INCOMPORTED INTO AND MADE A FART OF THESE SPECIFICATIONS. THE CONTRACTOR SHALL VERTIFY THE LOCATIONS OF ALL EXISTING UTITIES, SERVICES, STRUCTURES, AND FEATURES PRIOR TO START OF CONSTRUCTIONS. THE CONTRACTOR SHALL REPAIR, AT THIS OWN EXPENSE ALL DAMAGE RESULTING FROM HIS 55 62 67 74 104 97 OPERATION. 2 103 61 73 98 56 68 57 60 72 99 69 SHEET INDEX 101 58 TITLE SHEET L-1 100 59 70 21 PARK SITE PLAN L-2 CONSTRUCTION DETAIL L-3 RESTROOM DETAIL L-4 PLANTING PLAN L-5 V-----N. P. N. P. V-Y X-Y IRRIGATION PLAN L-6 IRRIGATION DETAILS L-7 50 IRRIGATION DETAILS L-8 39 47 46 45 - 44 43 42 41 40 38 IRRIGATION SPECIFICATIONS L-9 PLANTING DETAILS L-10 PLANTING SPECIFICATIONS L-11 SITE AREA MAP TOT LOT EQUIPMENT L-12 FOR PLAN CHECK AND CONSIDERED PRELIMINARY UNTIL APPROVED BY: No. DESCRIPTION BY DATE SEA PREPARED UNDER THE DIRECTION OF: R.C.E. N R.C.E. No.

EXP. DATE

DATE

DATE

	••••	IENT NIT 4	_	=0ł	7
	$\tilde{\mathbf{U}}$]
같은 중 한 전	0 5	MATER	ALS LEGEND		
	1,00-	59803	DESCRIPTION		REMARKS
			BINDER ON A 90% CON	DECOMPOSED GRANITE W/ IPACTED SUBGRADE W/ 4" POWDER COATED STEEL	D.G. AVAILABLE THRU SWB @ 780-342-1112 OR EQUIVALENT STEEL EDGING AVAILABLE THRU ACME MANUPACTURING CO. (680-321-1115 OR EQUIVALENT
24			ACCESSINE PLAYOR 1270 MIN WALKOW (K		AVAILADLE THRU DAVE BANG & ASSOCIATES & BOIL669-2585 OR EQUIVALENT
25		-	PARK BENCH. EXTRUDED METAL BEN MO. NO. 3195 N-GROU ØREEN COLOR OR EGI		AVAILABLE THRU DAVE DANG & ASSOCIATES @ 800-689-2585 OR EQUIVALENT
26	4	Ø	TRASH RECEPTACLE METAL TRASH RECEPT PATTERSON-WILLIAMS LID, SURFACE MOUNT, OR EQUIVALENT	ACLE MOL NOL 3150 W/ DOME & HUNTER GREEN COLOR	AVAILABLE THRU DAVE BAVE BAVE & ASSOCIATES & BOD-669-2585 OR ECRIVIALENT
27			ACCESSIBLE PLAY STF 31728 ACCESSIBLE PL SIMPLE ROCK-N-SLIDE OR EQUIVALENT		AVACABLE THUU DAYE BAND & ASSOCIATES (9 800-669-2565 OR EQUIVALENT
			ACCESSINE SWIND S SWING STRUCTURE BY OR EQUIVALENT	NUCTIME	AVAR.ABLE THRU DAVE BANG & ASSOCIATES @ 807-669-2585 OR EQUIVALENT
a a		M	PLAYGROUND SHADE FAIRD'S SLOUE CAND PLAYWORLD SYSTEME	PY WIN STEEL POLES BY	AVAILABLE THRU DAVE BANG & ASSOCIATES @ 800-669-2565 OR CARVALENT
28	9		PRECAST CONCRETE & LOGO, CITY NAME, & C	SIGN W/ PARK NAME CITY	AVALABLE THEU GUTDOOR CREATIONS. INC 但 520-345-6106
29	- 	0	LITHONIA LIGHTING OF ON A BRONZE COLOR : TAPERED STEEL POLE 343 ST 82 BY VISIONAL FOUNDALENT MOUNT	MO NO, DEXID LEO ACC PUNINA DDINED BY EQUIVALENT MOUNTED 20 FT, SQUARE NON MO, NO, SNTS 45 11 9 BC RE LIGHTING OR POULS TO CONCRETE INFOREMC - FOOTING &	LIGHT AVAILABLE THRU LITHONA LIGHTING & ROO-778-0041 POLE AVAILABLE THRU VISIONARE LIGHTING & 877-977-5483
31		•	DIE CAST 75W FLOODL PAR16 120V LAMP & BO LICHTPIG OF FLOOM	IGHT MOL NO. LE20A W/	AVALABLE THRU ING LICHTING (2 800-722-1000
32	8	VR CAME 179 SILV IMPERIAL CONTACT	LOPER IRIA 1/A COURT . CA 92251 : MICHELLE HOLL 19) 993-6391	INGER	
33		TOTAL A	DEVELOPM REA OF DEVELOP DRS TAX PARCELS	MENT IS 0.57 ACRES.	
34	1	PARCEL POR. AP BENCH		0.57 ACRES	GROSS AREA
		ELEVATION			
36 35	GAT	" HAVI ACCOR AND TI DESIGN 561.4 SECTIO	DINGLY FOR THE EFFIC TE SIGNATURE OF A L FR LICENSED LANDSC	M (SEE SECTIONS 5500-1, 5 D1, 7027-5 OF THE BUSINES 5 OF THE CALIFORNIA CODE	IRRIGATION DESIGN PLAN":
1		Underground	l	TITLE SHEET	SHEET
C.E. No.	Energy states you do	Service Alert Call: TOLL FREE 811		VICTORIA LANDS	BRIA PARK RANCH (4A) CAPE PLANS
P. DATE	TWO WORKING	DAYS BEFORE DIGGING		IMPERIAL, CALIFO	RNIA 03/05/17 TD.C. MES. INC 16008-08000 15008-0



EXP. DATE

DATE

CA

EXP. DATE

DATE

PRIATE DASED ON LE RUN-OFF	JAN ET (in)	FEB ET (m)	MAR ET (inj	APR ET (m)	MAY ET (In)	JUN ET (in)	JUL ET (in)	AUG Et (im)	SEP ET (in)	OCT ET (m)	NÖV El (inj	DEC ET (in)
ES	2.2	2.7	3.7	4.5	4.6	54	62	6.1	4.7	3.7	2,5	2.0
CHEDULE	JAN	FEÐ	MAR	APR	MAY	JUN	JUL	AUG	SEP	OCT	NOV	DEC
PER MONTH	7 .	8	11	14	14	16	19	18	14	11	8	6
IN THE phin)	24 9	26 8	26.7	25.5	26.1	26.8	25.9	26 U	26.6	26 7	24.8	26.5
SPERZONE	1	1	1	1	1	1	1		1	з	1	1
FERCICLE	24.9	26.8	26.7	25.5	28.1	26.8	25.9	75.9	26.6	8.9	24.8	26.5

TROLLER	SCHE	DULE G	UIDELI	NE - ES	TABLIS	HED PL	ANTS		_	_		_
PRIATE Based Ch E Run-Okt	JAN ET (in) 2,2	FE8 ET (In) 2,7	1400 ET (n) 37	APR ET (in) 4.5	MAY ET (m) 4,6	JUN ET (in) 5,4	JUL Ef (In) 6.2	AUG ET (m) 6.1	SEP ET (in) 4.7	OCT ET (in) 3.7	NOV ET (m) 2.5	DEC ET (in 2.0
CHEDULE	JAN	FEB	MAR	APR	MAY	JUN	JUR	AUG	SEP	OCT	NOV	DEC
PER MONTH	3	3	4	5	5	6	7	6	5	4	3	2
IN TIME (min.)	58.2	71.A	73.4	71.4	73.0	71.4	70.3	80.7	74.6	73.4	66.1	79.4
S PER ZONE	12	2	2	2	2	2	2	2	2		2	2
S PER CYCLE	29.1	35.7	36.7	35 7	36 5	35.7	35.1	40.3	37.3	367	33.1	39.7

STATEMENT: 1 HAVE COMPLED WITH THE CRITERIA OF THE ORDINANCE AND APPLIED THEM ACCORDINGLY FOR THE EFFICIENT USE OF WATER IN THE IRRIGATION DESIGN PLAN'; AND THE SIGNATURE OF A LICENSED LANDSCAPE ARCHTECT; CERTIFIED IRRIGATION DESIGNER, LICENSED LANDSCAPE CONTRACTOR, OR ANY OTHER PERSON AUTHORIZED TO DESIGN AN IRRIGATION SYSTEM (SEE SECTIONS 5500.1, 5615, 5641.1, 5641.2, 5641.3, 5641.4, 5641.5, 5641.6, 6701, 702.7 5 OF THE BUSINESS AND PROFESSIONS CODE, SECTION 832.27 OF THE CALIFORNIA CODE OF REGULATIONS, AND SECTION 6721 OF FOOD AGRICULTURAL CODE.)

	IRRIGATION DETAILS CAMBRIA F VICTORIA RANC LANDSCAPE F	H (4A)	L-8
]	IMPERIAL, CA.	03/05/17	TO C.
	VICTORIA RANCH HOMES, INC.	16008-02PGP 16	008-02

PLANTING SPECIFICATIONS A LANDSCAPE WORK GENERAL NOTES

RDINANCES AND REGULATIONS : ALL LANDSCAPE PLANTING WITHIN THESE DRAWINGS AND SPECIFICATIONS SHALL CONFORM TO ALL APPLICABLE GOVERNING CODES AND ORDINANCES (LOCAL, COUNTY & STATE).

PERMITS AND INSPECTIONS : THE GENERAL CONTRACTOR SHALL OBTAIN, COORDINATE AND PAY FOR ALL PERMITS. FEES AND AGENCY INSPECTIONS AS REQUIRE

SCOPE OF WORK -: CONTRACTOR SHALL PROVIDE ALL LABOR, MATERIALS, EQUIPMENT AND SERVICES NECESSARY TO FURNISH, INSTALL AND COMPLETE ALL LANDSCAPING PER THE DRAWINGS AND SEPECIFIED WITHIN, IT SHALL BE THE OWNER'S RESPONSIBILITY IN INVITING AND OBTAINING BIDS, SETTING ITS PROVISIONS AND INSTRUCTIONS TO BIDDERS, SECURING THEIR BONDS AND WORKERS COMPENSATION INSURANCE CERTIFICATES, ETC, TO FULLY ENSURE THE QUALITY AND TIMELY COMPLETION OF THE RDD (FOT THE PROJECT

THE CONTRACTOR SHALL BE A C-27 CALIFORNIA STATE LICENSED LANDSCAPE CONTRACTOR, AND SHALL OBTAIN (AND KEEP IN FORCE DURING THE PERIOD OF THE CONTRACT) PUBLIC LIABILITY, WORKMAN'S COMPENSATION AND PROPERTY DAMAGE INSURANCE, AS REQUIRED BY ALL APPLICABLE CODES AND REGULATIONS.

LIABLE FOR DAMAGE : THE CONTRACTOR SHALL BE RESPONSIBLE FOR ANY DAMAGE CAUSED BY ITS OPERATIONS TO UTILITIES, EXISTING PLANTING, CONSTRUCTION, PERSONS, PROPERTY, ETC, AND SHALL PROVIDE PROTECTIVE MEANS TO GUARD AGAINST DAMAGE

LIABLE FOR ENCROACHMENT : THE CONTRACTOR SHALL BE RESPOSIBLE FOR ANY ENCROACHMENT ONTO ADJACENT PROPERTY, RIGHT -OF-WAYS, EASEMENTS, SET-BACKS OR ANY OTHER LEGAL PROPERTY RESTRICTIONS EITHER MARKED OR UNMARKED.

PLAN & FIELD VERIFICATION

THESE DOCUMENTS MAY CONTAIN ERRORS, OMISSIONS, CONTRADICTIONS, ETC. THE CONTRACTOR SHALL REVIEW ALL DOCUMENTS THOROUGHLY AND SHALL NOTIFY THE GENERAL CONTRACTOR AND OWNER IMMEDIATELY UPON ANY SUCH DISCOVERY OF DISCREPANCY. GOVERNING CODES SHALL THEN APPLY, THE OWNER'S SUPERINTENDENT WILL INSPECT THE PLANTING WORK PRIOR TO THE START OF CONTRACTOR SHALL VERIFY ALL DIMENSIONS AND SITE CONDITIONS BEFORE STARTING WORK THE GENERAL CONTRACTOR AND OWNER SHALL BE NOTIFIED IMMEDIATELY UPON ANY DISCOVERY OF DISCREPANCIES, IN THE EVENT THIS NOTIFICATION IS NOT PERFORMED, THE GENERAL CONTRACTOR SHALL ASSUME FULL RESPONSIBILITY FOR ANY REVISIONS NECESSARY.

COORDINATION : CONTRACTOR SHALL COORDINATE ALL LANDSCAPE CONSTRUCTION WITH APPROPRIATE TRADES THROUGH THE OWNER BEFORE STARTING WORK

METHODS OF CONSTRUCTION : THE QUALITY OF WORKMANSHIP AND MATERIALS SHALL BE OF THE HIGHEST METHODS OF CONSTRUCTION : THE QUALITY OF WORKMANSHIP AND MATERIALS SHALL BE OF THE HIGHEST QUALITY STANDARDS, COOPERATION AND FLEXIBILITY IS EXPECTED OF THE CONTRACTOR TOWARD WORKING WITH THE OWNER IN PRODUCING THE BEST POSSIBLE FOR A U CONSTRUCTION METHODS, MEANS, SEQUENCES, PROCEDURES AND TECHNIQUES. THE GENERAL CONTRACTOR FIRM IS NOT LIABLE FOR CONSTRUCTION METHODS.

SAFETY AS REQUIRED IN AN ONGOING PROGRAM TO ASSURE A SAFE ENVIRONMENT. THE CONTRACTOR IS SOLELY RESPONSIBLE FOR INITIATING, MAINTAINING AND SUPERVISING ALL SAFETY PRECAUTIONS AND PROGRAMS DURING CONSTRUCTION

UTILITIES THE CONTRACTOR SHALL BE RESPONSIBLE FOR VERIEVING THE

LOCATION OF ALL UNDERGROUND UTILITIES, ELECTRICAL CABLES, CONDUITS, AND IRRIGATION LINES PRIOR TO ANY CONSTRUCTION, SO THAT PROPER PRECAUTIONS MAY BE TAKEN NOT TO DAMAGE SUCH IMPROVEMENTS.

SHALL BE NEW AND IN PERFECT CONDITION OR THE BEST GRADE OF THEIR RESPECTIVE KINDS WHERE INSTALLED AND SHALL BE INSTALLED IN ACCORDANCE WITH THE MANUFACTURER'S SPECIFICATIONS

SUBSTITUTIONS : IF THE SPECIFIED LANDSCAPE MATERIAL IS NOT REASONABLY OBTAINABLE. THE CONTRACTOR SUBSITIOTIONS : IF THE SPECIFIED DAVIDS/SPECIFIED WATERANCE IN OUT RESOUNDED TO TRANSMET OF THE CONTRACTOR SHALL SUBMIT A WRITTEN REQUEST FOR ALTERNATE FROM THE GENERAL CONTRACTOR, MATERIAL, EQUIPMENT AND PRODUCTS OTHER THAN THOSE DESCRIBED OR INDICATED ON DRAWINGS MAY BE CONSIDERED FOR USE, WRITTEN APPROVAL FOR SUBSTITUTIONS SHALL BE OBTAINED FROM THE OWNER AND THE GENERAL CONTRACTOR; ALL SUBSTITUTIONS SHALL CONFORM TO LOCAL CODES AND ORDINANCES, ANY EQUIPMENT OR MATERIALS INSTALLED WITHOUT APPROVAL BY THE OWNER OR GENERAL CONTRACTOR MAY BE REJECTED AND REMOVED AT CONTRACTOR'S EXPENSE.

PLANTING PLANS THE PLANTING PLANS ARE GENERALLY DIAGRAMMATIC AND INDICATIVE OF THE WORK TO BE INSTALLED, THE CONTRACTOR SHALL MAKE MINOR ADJUSTMENTS DURING INSTALLATION TO AVOID CONFLICTS BETWEEN, EXISTING IRRIGATION, EXISTING PLANTING, ARCHITECTURAL FEATURES AND UTILITIES, ALL SCALE DIMENSIONS ARE APPROXIMATE WRITTEN DIMENSIONS ON DETAILS AND PLANS TAKE PRECEDENCE OVER SCALED DIMENSION

PLANTING NOTES SEE GENERAL NOTES ON THE DRAWINGS FOR ADDITIONAL WORK REQUIRED BUT NOT FLAVITING NUTES : SEE GENERAL NOTES ON THE ORAWINGS FOR ADDITIONAL WORK REQUIRED, BUT NOT SPECIFICALLY MENTIONED IN THESE SPECIFICATIONS. ALL WORK CALLED FOR ON THE DRAWINGS BY NOTES & BE FURNISHED AND INSTALLED WHETHER OR NOT SPECIFICALLY MENTIONED IN THE SPECIFICATIONS AND/OR DETAILS, ES SHALL

FINAL SITE REVIEW UPON COMPLETION OF WORK THE CONTRACTOR SHALL INFORM THE GENERAL FINAL SHE REVIEW "DPOR COMPLETION OF WORK THE CONTINUENCES SHALL INFORM THE SEMERAL CONTRACTOR FOR FINAL STE REVIEW, AT WHICH TIME THE CONTRACTOR SHALL BE RESENT, ANY ASSUMED OR EXISTING VARIENCES OR OMISSIONS SHALL BE NOTED ATTHS TIME. THE CONTRACTOR SHALL SET STIPULATE WHEN AND HOW THE CONDITIONS WILL BE RECTIFIED, WHEN THESE CHANGES HAVE BEEN CARRIED OUT, THE AREAS CLEANED AND A NOTICE OF COMPLETION I ACCEPTANCE SHALL BE RECORDED ONLY WHEN THE ENTIRE CONTRACT SATISFACTION OF THE OWNERS AUTHORIZED REPRESENTATIVE

SITE MAINTENANCE CONTRACTOR SHALL KEEP THE PROJECT SITE CLEAN AND FREE FROM RUBBISH AND DEBRIS, ALL DEBRIS SHALL BE REMOVED FROM SITE PER LOCAL CODE AND ORDINANCES.

NAINTENANCE INSTRUCTIONS : AT THE COMPLETION OF THE PROJECT, THE CONTRACTOR SHALL INSTRUCT THE CITY OF IMPERIAL ON HOW TO PROPERLY MAINTAIN AND CARE FOR LANDSCAPE PLANTINGS AFTER THE INCLUDED 1 YEAR MAINTENANCE.

GUARANTEE THE ENTIRE LANDSCAPE INCLUDING ALL WORK DONE UNDER THIS CONTRACT, SHALL BE GUARANTEED AGAINST ALL DEFECTS AND FAULT OF MATERIAL AND WORKMANSHIP, AND SHALL BE IN PERFECT WORKING ORDER FOR 90 DAYS FROM DATE OF COMPLETION BY THE CONTRACTOR WITHOUT EXPENSE TO THE OWNER, TREES SHALL BE GUARENTEED FOR ONE (1) YEAR. ALL MATERIALS USED SHALL CARRY & MANUFACTURER'S GUARENTEE OF MINIMUM ONE (1) YEAR, SHRUBS \$ VINES FOR \$MOD, AND ALL OTHER PLANT MATERIAL SHALL BE GUARENTEED FOR 00 DAYS. ANY SETTLING OF TREEISHRUB WELLS WHICH MAY OCCUR DURING THE 90 DAY PERIOD PRIOR TO FINAL ACCEPTANCE SHALL BE REPARED TO THE OWNER'S SATISFACTION BY THE CONTRACTOR WITHOUT EXPENSE TO THE OWNER SO THE CONTRACTOR WITHOUT EXPENSE TO THE OWNER SO THE CONTRACTOR WITHOUT EXPENSE TO THE CONTRACTOR WITHOUT EXPENSE TO THE OWNER SO ANTS ANTON ANY KIND. ANY KIND.

PREQUIRED FIELD OBSERVATIONS : THESE PLANS WERE PREPARED WITH THE UNDERSTANDING THAT THE OWNER AND GENERAL CONTRACTOR WILL PROVIDE 'FULL' CONTRACT SERVICES INCLUDING FIELD OBSERVATION SERVICES DURING CONSTRUCTION

FIELD OBSERVATION COORDINATION : OBSERVATIONS SHALL BE INITIATED BY THE CONTRACTOR AND COORDINATED THROUGH THE OWNER (JOB SUPERINTENDENT). THE CONTRACTOR SHALL NOTIFY THE OWNER (JOB SUPERINTENDENT) AND GENERAL CONTRACTOR NOT LESS THAN FORTY-EIGHT (48) HOURS IN ADVANCE OF ANY OBSERVATION, CONTINUED WORK WITHOUT OBSERVATION OF ANY REQUIRED CHANGES OR MODIFICATIONS TO BE AT THE CONTRACTOR'S EXPENSE. THE OWNER (JOB SUPERINTENDENT) SHALL INFORM THE GENERA CONTRACTOR AS TO THE PURPOSE AND TIME OF THE OBSERVATION FORTY-EIGHT (46) HOURS IN ADVANCE.

CLOSING OF UNINSPECTED WORK : THE CONTRACTOR SHALL NOT ALLOW NOR CAUSE ANY OF M E WORK TO BE COURSE OF ENCLOSED UNTIL IT HAS BEEN INSPECTED. TESTED AND APPROVED BY THE CONSULTING ENGINEER OR AUTHORIZED REPRESENTATIVE AND/OR GOVERNMENTAL AUTHORITY HAVING JURISDICTION OVER THE WORK. SHOULD ANY OF THE WORK BE ENCLOSED OR COVERED BEFORE SUCH INSPECTION AND TEST, HE SHALL UNCOVER HIS WORK AT HIS OWN EXPENSE, AFTER IT HAS BEEN INSPECTED, TESTED AND APPROVED. THE CONTRACTOR SHALL MAKE ALL REPAIRS NECESSARY TO THE OWNER'S SATISFACTION.

JOB SITE MEETINGS AND REQUIRED INSPECTIONS.

- A PRE-JOB MEETING ONSITE PRIOR TO COMMENCEMENT OF WORK
- DURING SOIL PREPARATION OR AS SPECIFIED BY THE OWNER
- C AT COMPLETION OF SOIL PREPARATION
- PLANT MATERIAL INSPECTION AND LOCATION
- GRADING CHECK PRIOR TO GROUND COVER PROGRESS LINSTALLATION
- COMPLETION OF PLANTIN
- 30.60 & 90-DAY MAINTENANCE INSPECTIONS

COMPLETION WORK SHALL BE COMPLETED UPON FINAL APPROVAL BY OWNER AND GENERAL CONTRACTOR A

B. PRODUCTS & MATERIALS

WORK SHALL CONSIST OF SUBNISHING ALL MATERIALS, SERVICES AND FOURPMENT SCOPE OF WORK SCOPE OF WORK EVENTS THAT LOURS I OF PURINGHING ALL MATERIALS. SERVICES AND EQUIPMENT NECESSARY TO COMPLETE! NISTALL ALL LANDSCAFE WORK AS INDICATED ON THE DRAWINGS AND HEREIN SPECIFIED. THE FOLLOWING COMPRISES THE PRINCIPLE MATERIALS BUT DOES NOT SET THE LIMITATION FOR MATERIALS REQUIRED, IT SHALL BE UP TO THE CONTRACTOR TO SHOW THAT AMPLE QUANTITIES OF THE REC MATERIALS WERE USED AND INSTALLED IN ACCORDANCE WITH THESE PLANS AND SPECIFICATIONS. THES OF THE REQUIRED

PLANT MATERIALS : ALL TREES AND SHRUBS SHALL BE PLANTED PER THESE NOTES DETAILS, AND SPECS, ALL PLANT MATERIAL SHALL BE OF THE HIGHEST QUALITY AND LARGEST REASONABLE SIZE, PROVIDE TREES, SHRUBS & OTHER PLANTS OF SIZE, GENUS, SPECIES AND VARIETY INDICATED ON THE PLANS FORTHE LANDSCAPE WORK AND SHALL COMPLY WITH RECOMMENDATIONS AND REQUIREMENTS OF ANSI Z61, "AMERICAN STANDARD FOR NURSERY STOCK", ALL PLANTS SHALL BE HEALTHY, WELL ESTABLISHED NURSERY STOCK, "REE FROM INSECTS AND THEIR EGGS AND DISEASES, PLANTS SHALL BE FURNISHED IN THE QUANTITIES REQUIRED TO COMPLIET THE WORK AS INDICATED ON THE DRAWINGS, CONTAINER STOCK ("ALL, SGAL, 15 GAL, AND SAVES) SHALL HAVE ERE ORGOWIND CONTAINER FOR AT LEAST SIX MONTHS, BUT NOT OVER TWO YEARS, NO CONTAINER PLANTS THAT HAVE CRACKED OR BROKEN ROOT BALL ON SEPERATION AT THE TRUNK BASE SHALL BE PLANTED. A U PLANTS SHALL BE INSPECTED AND APPROVED PHOR TO PLANTING, SHAUB MATERIAIS SHALL BE PLANTED. A U PLANTS SHALL BE INSPECTED AND APPROVED PHOR TO THE NATH AND AUGUSTIONABLE QUALITY, OR OF LESS THAT THAVE CRACKED ON THE STRATUL AND BUSHY OF HINES WHOLESALE NURSERYMONROVIA NURSERY COMPANY QUALITY OR EQUAL. THE GENERAL CONTRACTOR WILL APPROVE ALL PLANT MATERIAL WHEN SPOTED FOR PLANTING AND WILL NOT HESTATE TO REJECT ANY MATERIAL OR QUESTIONABLE QUALITY, OR OF LESS THAT THALE LARGEST REASONABLE SIZE MATERIAL AVAILABLE. ALL SPECIMAN MATERIAL THER NURSERY SOURCE OF EQUAL DUALITY OR THIS PROJECT WILL BE AVAILABLE AL VALLEY CREST, SEA TREE OR OTHER NURSERY SOURCE OF EQUAL DUALITY, CONTRACTOR SHALL PURCHASE TAGGED MATERIAL, ARRANGE DE LUALITY, AY FOR SAME AND INSTALL PER PLANTED AL PLANT HIS PROJECT WILL BE AVAILABLE AL VALLEY CREST, SEA TREE OR OTHER NURSERY SOURCE OF EQUAL QUALITY, CONTRACTOR SHALL PURCHASE TAGGED MATERIAL, ARRANGE DE LUKEY, PAY FOR SAME AND INSTALL PER PLAN. ANT MATERIALS : ALL TREES AND SHRUBS SHALL BE PLANTED PER THESE NOTES DETAILS, AND SPECS, ALL

REJECTION OF PLANT MATERIAL : THE OWNER OR GENERAL CONTRACTOR WILL APPROVE ALL PLANT MATERIAL AND WILL NOT HESITATE TO REJECT ANY PLANT MATERIAL REGARDED AS UNSUITABLE, OF QUESTIONABLE QUALIT OR OF LESS THAN THE LARGEST REASONABLE SIZE MATERIAL AVAILABLE AND SHALL THEREFORE BE REPLACED BY THE CONTRACTOR AT NO ADDITIONAL COST TO THE OWNER.

HANDLING/STORAGE : ALL PLANTS SHALL BE HANDLED AND STORED SO THEY ARE KILLER APPLIED PER MANUFACTURER'S RECOMMENDATIONS... ADEQUATELY PROTECTED FROM DRYING OUT, SUN, WIND BURN, VANDALISM OR ANY

OTHER INJURY

PLANT QUANTITIES OUANTITIES FOR PLANT MATERIALS ARE SHOWN FOR CONVENIENCE ONLY, AND NOT GUARANTEED, CONTRACTOR SHALL VERIFY PLANT COUNT AND SUPPLY SUFFICIENT NUMBER TO FULFILL THE INTENT OF THE DRAWINGS CONFIRM ANY CLARIFICATIONS WITH THE GENERAL CONTRACTOR.

TREE TAGGING : CONTRACTOR SHALL FORWARD DIGITAL PHOTO'S OF 24" BOX OR LARGER TREE SPECIMENS WITH A PERSON IN THE PHOTO FOR SCALE AND WITH THE TREE SEPARATED FORM OTHER TREES FOR APPROVAL BY THE GENERAL CONTRACTOR PRIOR TO PURCHASE AND DELIVERY,

TREE STAKES AND TIES : TREE STAKES SHALL BE MINIMUM 2" DIAMETER LODGE POLE PINE OR CONSTRUCTION HEART REDWOOD, FURNISH AND INSTALL AS INDICATED ON DETAILS, THEE TIES SHALL BE FLEXBILE NON-DETERIORATING SELF-ASTENING BLACK VINVY THEE TIES OF THE SIZES REQUED TO PROPERLY SUPPORTTREES, "CINCH TIES" AVAILABLE FROM VILT. OR EQUAL

ROOT BARRIERS : REGARDLESS OF INDICATION ON THE PLANS, THE CONTRACTOR SHALL INSTALL LINEAR PANEL TYPE OR GOVERNING AGENCY APPROVED ROOT BARRIERS AT ALL TREES WITHIN TEN (10) FEET OF HARDSCAPE STRUCTURES, ETC. OR EQUAL

SOD : SOD VARIETY SHALL BE PER PLANS, SOD SHALL BE SUPPLIED BY PACIFIC SOD OR APPROVED EQUAL PURCHASED FROM A RECOGNIZED TURF NURSERY, FIRST QUALITY, FRESH AND CLEAN

AGRIFORM PLANTING TABLETS : SHALL BE 20-10-5 ANALYSIS PROLONGED RELEASE NITROGEN (1) PER GALLON, (2) PER 5 GALLON, (4) PER 15 GALLON, AND (6) PER BOX FOR SPECIMENS LARGER THAN 15 GALLON OR PER DRAWINGS

COMMERCIAL FERTILIZER SHALL BEAR THE MANUFACTURER'S GUARANTEED STATEMENT OF ANALYSIS AND SHALL BE CONTROLLED RELEASE TYPE FERTILIZER WITH THE FOLLOWING MINIMUM REQUIRIEMENTS

16% NITROGEN - 16 % PHOSPHORIC ACID - 16 % POTASH (+ IRON)

REDWOOD SHAVINGS SHALL BE PURE REDWOOD SAWDUST AND SHAVINGS OR NITROGEN FORTIFIED FIR RESULTING FROM MILLING OPERATIONS AND SHALL NOT CONTAIN STICKS, BLOCKS OF WOOD, OR OTHER FOREIGN MATTER SOURCES OF SHAVINGS SHALL BE APPROVED BY GENERAL CONTRACTOR, GYPSUMSTANDARD COMMERCIAL BRAND, GUARANTEED ANALYSIS OF 94.3 % CALCIUM SULFATE SUPPLIED IN UNOPENED BAGS WITH ANALYSIS ATTACHED ANDSCAPING PER THE DRAWINGS AND SPECIFIED WITHIN, IT SHALL BE THE SOIL SULFURSTANDARD COMMERCIAL BRAND, GUARANTEED ANALYSIS OF 99% SULFUR (EXPRESSED AS ELEMENTAL) SUPPLIED IN UNOPENED BAGS WITH ANALYSIS ATTACHED, BONE MEAL SHALL BE FINE GROUND, STEAMED, DRY MATERIAL WITH A MINIMUM ANALYSIS OF 1 % NITROGEN - 30 % PHOSPHORIC ACID - 69.5 % UNDILUTED BONE

SAMPLES : SAMPLES OF REDWOOD SHAVINGS, STEER MANURE, FERTILIZER AND SEED SHAU BE SUBMITIED FOR APPROVAL AND SHALL BE STORED ON THE SITE UNTIL FURNISHING OF MATERIALS IS COMPLETED

CERTIFICATES . : CERTIFICATES FOR EACH DELIVERY OF BULK MATERIAL SHALL BE FURNISHED TO THE GENERAL CONTRACTOR BY THE CONTRACTOR CERTIFICATES SHALL STATE THE SOURCE, QUANTITY AND TYPE OF MATERIAL AND DATE AND ADDRESS OF THE LOCATIONS IT WAS DELIVERED TO

C EXECUTION

1: TREE AND SHRUB PLANTING

PLANT DEPTH : PLANT ALL PLANTS AT THEIR NATURAL GROWING DEPTH PER DETAIL. IN THE LOCATIONS SHOWN ON THE DRAWINGS

EXCAVATED PITS : EXCAVATE PITS WITH SQUARE AND VERTICAL SIDES, 2 TIMES THE DIAMETER AND 12" GREATER IN DEPTH THAN THE SIZE OF THE PLANT CONTAINER.

BACKFILL MIXTURE : BACKFILL TO BOTTOM OF ROOT BALL WITH PREPARED BACKFILL MIXTURE, TAP FIRMLY, SET PLANT IN CENTER OF PIT IN A VERTICAL POSITION, CROWN LEVEL WITH FINISH GRADE, BACKFILL BALANCE OF PIT WITH THE FOLLOWING PREPARED MIXTURE OR PER SOILS REPORT

6 PARTS BY VOLUME NATIVE ON SITE SOIL
4 PARTS BY VOLUME 'NITRO-MULCH' SOIL AMENDMENT
1 L8, 1516-16 COMMERCIAL FERTILIZER PER CU, YD, OF MIX
2 LBS, IRON SULFATE PER CU, YD, OF MIX
AGRIFORM PLANT TABLETS, (1) PER GALLON, (2) PER 5
CALLON (4) PER 15 CALLON AND (6) PER BOY FOR

SPECIMENS LARGER THAN 15 GALLON

TREE LOCATIONS THE OWNER SHALL APPROVE ALL TREE LOCATIONS. TREE LOCATIONS TAKE PRECEDENCE OVER IRRIGATION & DRAINAGE LINES, CONTRACTOR SHALL MAKE FIELD ADJUSTMENTS AS NECESSARY

WATER BASIN CONSTRUCT A SIX INCH DEEP WATER BASIN, MULCH WITH A TWO INCH LAYER OF REDWOOD VINGS, AND WATER THOROUGHLY, BACKFILLING WITH ADDITIONAL MIX WHERE VOIDS APPEAR

TREE STAKES ALL NURSERY STAKES SHALL BE REMOVED AND ALL TREES SHALL BE INSTALLED WITH LODGE POLE STAKES DRIVEN 2 FEET INTO THE UNDISTURBED SOI NOT INJURE TREE ROOTS, SEE TREE PLANTING DETAILS ED SOIL-TREE STAKES SHALL NOT PIERCE THE ROOTBALL AND

HE TREE TRUNK FASTEN TIE TO THE STAKE WITH ONE GALVANIZED ROOFI

DEFECTS - ALL DEFECTS IN TREE AND SHRUB PLANTING SHALL BE CORRECTED THROUGH THE GUARANTEE CIFIED HEREIN AT THE CONTRACTOR'S EXPENSE TO THE SATISFACTION OF THE OWNER

2 VINE PLANTING

3. GROUNDCOVER PLANTING

GENERAL : ALL VINES SHALL BE PLANTED PER THE VINE PLANTING DETAIL, AND THE WOOD SUPPORT STAKE SHALL BE CAREFULLY REMOVED WITHOUT DAMAGE TO THE ROOT

WOOD FENCES : VINES ATTACHED TO WOOD FENCES SHALL BE SECURED WITH GALVANIZED NAILS OR ANIZED EYE SCREWS AND HEAVY DUTY VINE TIES

CENERAL SALL CROUNDCOVER AREAS NOTED ON PLANS SHALL BE PLANTED WITH ROOTED CUITING FROM FLATS KAL : ALL GROUNDOVER AREAS NOTED ON PLANS SHALL BE PLANTED WITH ROUTED DUTING FROM FLAT SS OTHERWISE NOTED, PLANT CONTINUOUSLY UNDER TREES AND SHRUBS AT THE SPACING INDICATED ON REFER TO PLANTING DETAIL INSTALL PLANTS IN AREAS AND TO SPACING AS SHOWN ON THE DRAWINGS IN Y TRIANGULARLY SPACED ROWS.

EXCAVATE PITS : EXCAVATE PITS A MINIMUM 3" x 4" WITH SUFFICIENT DEPTH TO ALLOW ROOT SYSTEM TO HANG FREE IN PIT. PLACE EACH PLANT AT ITS NATURAL GROWING DEPTH, ADD COMMERCIAL FERTILIZER AND SOIL BACKFILL MIX PER PIT, AND FIRM SOIL ABOUND BASE OF PLANT WITHOUT PILING AT CROWN.

: WATER THROUGHLY AFTER SUFFICIENT AREA HAS BEEN PLANTED, ANY PLANTINGS SHOWING F DRYING OUT OR BADLY WILTING WILL NOT BE ACCEPTED.

PRE-EMERGENT : APPLY TREFLAN OR APPROVED PRE-EMERGENT IMMEDIATELY AFTER PLANTING TO A U GROUNDCOVER AREAS, HYDROSEEDED AREAS NOT INCLUDED.

DEFECTS : DEFECTS IN GROUNDCOVER PLANTING SHALL BE CORRECTED THROUGH THE GUARANTEE PERIOD SPECIFIED HEREIN AT THE CONTRACTORS EXPENSE TO THE SATISFACTION OF THE OWNER.

FINISH GRADE SOIL SHALL BE LEFT 1 - 112" BELOW FINISH GRADE AS THE SOD WILL BRING THE LEVEL UP TO THE

SITE PREPARATION : AFTER PREPARATION OF SOIL, THE AREA MUST BE PRE-IRRIGATED TO WET IT TO A DEPTH OF FOUR INCHES. IT SHALL BE DAMP BUT NOT MUDDY AND WITHOUT DEPRESSIONS.

HANDLING INITIAL PLACEMENT OF SOD SHALL BE LAID WITHIN TWO DAYS AFTER IT IS DELIVERED, IT SHALL NOT BE LEFT IN THE HOT SUN, IN ROLLS, OR STACKED OVERNIGHT.

FERTILIZER - PRIOR TO PLACING OF SOD, BROADCAST 16-200 FERTILIZER AT A RATE OF SEVEN OUNDS PER 1,000 SQUARE FEET OVER SURFACE.

LAYOUT :SOD SHALL BE UNROLLED AND PLACED CAREFULLY IN A STAGGERED PATTERN, A PIECE OF 2 X 4 SHALL BE USED TO TAMP EACH ROLL AGAINST THE STRIPS THE TO ELIMINATE JOINTS AND EDGES,

INSTALLATION : AFTER LAYING SOD, IRRIGATE MODERATELY TO ENSURE MOISTURE PENETRATION, THEN ROLL WITH A RYAN TYPE SOD ROLLER. SOD SHALL BE FLUSH WITH GRADES OF ADJACENTS SIDEWALKS, CURBS AND HEADERBOARDS, WATER AND ROLL AGAIN IF GRADE DOES NOT MEET THESE CONDITIONS.

: AFTER ROLLING THE SOD, THE AREAS SHALL BE THOROUGHLY WATERED TO A DEPTH OF 6" AND KEPT CONTINUALLY MOIST FOR A PERIOD OF TEN DAYS.

DEFECTS : ALL DEFECTS IN SOD PLANTING SHALL BE CORRECTED THROUGH THE GUARENTEE PERIOD SPECIFIED HEREIN AT THE CONTRACTOR'S EXPENSE TO THE SATISFACTION OF THE OWNER

No.	DESCRIPTION	BY	DATE	SEAL	FOR PLAN CHECK AND CONSIDERED PRELIMINARY UNTIL APPROVED BY:	SEAL	PREPARED UNDER THE DIRECTION OF:	BENCH MARK	
					DATE EXP. DATE		R,C,E, No. DATE EXP. DATE	BM # 1 COUNTY BENCHMARK NG 69 ELEVATION = 946,30	

: DURING THE MAINTENACE PERIOD, SHOULD ANY PLANT SHOW WEAKNESS AND PLANT REPLACEMENTS PROBABILITY OF DYING, IT SHALL BE REPLACED BY THE CONTRACTOR WITHIN 5 DAYS OF NOTIFICATION TO DO SO, AT THE END OF THE MAINTENACE PERIOD, ALL PLANT MATERIAL SHAU BE IN A HEALTHY, GROWING PLANTING PLANS : THE PLANTING PLANS ARE GENERALLY DIAGRAMMATIC AND CONDITION

TURF AREAS : AT THE END OF EACH THIRTY (30) DAY PERIOD OF MAINTENANCE, THE CONTRACTOR SHALL DO THE FOLLOWING: OVERSEED ALL SPOTS OR AREAS WHERE NORMAL SOD ESTABLISHMENT IS NOT EVIDENT REMOVE ALL ROCKS OR OTHER DEBRIS THAT CONSTITUTE A HINDRANCE TO MOWING, FILL ALL DEPRESSIONS AND ERODED CHANNELS WITH SUFFICIENT TOP SOIL TO RAISE TO PROPER GRADE, COMPACT LIGHTLY AND RESOD THE FILLED AREAS

: TURF AREAS SHALL BE TREATED WITH A BROADLEAF WEED KILLER APPLIED PER THRE WEED CONTROL MANUFACTURER'S RECOMMENDATIONS

FERTILIZE ALL PLANTING AREAS WITH COMMERCIAL FERTILIZER, 16-6-8 MINIMUM ANALYSIS, AT CEDTII IZED HE BATE OF FIVE (5) POUNDS PER 1000 SQ FT OF AREA OR PER THE SOIL ANALYSIS REPORT. PLAN ESTABLISHMENT WORK SHALL INCLUDE THREE FERTILIZER APPLICATIONS PER THIRTY (30) DAY INTERVALS

MOWING MOW ALL TURE AREAS REFORE THEY REACH A HEIGHT OF THREE INCHES WITH MOWER SET AT TWO INCHES, MAINTAIN ALL TUBE AREAS AT A TWO INCH HEIGHT THROUGHOUT THE MAINTENANCE PERIOD

5. LANDSCAPE GRADING

SITE PREPARATION : THE CONTRACTOR SHAU REMOVE ALL WEEDS, ROCKS OVER 2" DIAMETER" DEBRIS, AND OTHER EXTRANEOUS MATERIALS FROM THE JOB SITE PRIOR TO PROCEEDING WITH ANY WORK,

SOIL AMENDMENTS : THE SOIL AMENDMENTS SPECIFIED ARE FOR BIDDING PURPOSES ONLY, AU PLANTING AREAS, EXCEPT MANUFACTURED SLOPE CONDITIONS LICENSE THE CONTRACTOR SHALL BE A '2-27 CALIFORNIA' STATE LICENSED UNLESS OTHERWISE STATED, SHALL BE AMENDED PER THE AGRONOMIC SOILS REPORT,

CULTIVATION DEPTH : ALL LANDSCAPE AREASEXCEPT MANUFACTURED SLOPE CONDITIONS, SHALL BE CULTIVATED TO A DEPTH OF SIX INCHES

AMENDMENT MIX : INCORPORATE THE FOLLOWING SOIL AMENDMENTS, OR PER SOILS REPORT, IN THE UPPER 6" OF ALL PLANTING AREAS, TILLING OR DISKING UNTIL ALL POCKETS AND LAYERS OF SOIL AND SOIL CONDITIONERS ARE EMINATED,

COMMERCIAL FERTILIZER 6 YARDS FER 1000 SQL FT. COMMERCIAL FERTILIZER 20 LBS PED 1001 SQL FT. 20 LBS PER 1000 SQ FT 100 LBS PER IWSQ FT,

FINISH GRADE : OWNER SHALL PROVIDE ROUGH GRADE TO WITHIN IIIOTH OF 'IFOOT OF FINISH GRADE, FINISH GRADES SHALL BE THOSE INDICATED ON THE DRAWINGS OR AS MAY BE CONTROLLED BY EXISTING INSTALLATIONS, GRADES NOT OTHERWISE INDICATED SHALL BE UNIFORM, STRAIGHT LEYLES BETWEEN POINTS WHERE ELEVATIONS ARE DETERMINED, FINISH GRADES SHALL BE SMOOTH AND EVEN OF A UNIFORM PLANE WITH NO ABRUPT CHANGES IN THE SURFACE, MINOR MODELING OF THE GROUND SURFACE MAY BE REQUIRED. GRADES SHALL PROVIDE FOR THE NATURAL RUN-OFF OF WATER WITHOUT LOW SPOTS OR POCKETS, PROVIDE FINISH GRADES IN PLANTING AREAS WITH 2% MINIMUM FLOW, FLOW LINES SHALL BE SET BY INSTRUMENT AND SHALL BE THE MAXIMUM GRADIENT POSSIBLE.

DRAINAGE : THE CONTRACTOR SHALL BE RESPONSIBLE FOR POSITIVE DRAINAGE IN WORK ALL PLANTING AREAS IN ACCORDANCE WITH THE PLANS, DETAILS AND SPECIFICATIONS OR AS SPECIFIED BY THE OWNERS.

FINISH GRADE AT TURF AREAS : FINISH GRADE OF ALL TURF AREAS SHALL BE ONE INCH BELOW THE GRADE OF ADJACENT WALKS, PAVEMENTS, CURBS, ETC.

FINISH GRADE AT SHRUB AREAS : FINISH GRADE OF ALL SHRUBBERY AND GROUND COVER AREAS SHALL BE TWO INCHES BELOW THE GRADE OF ADJACENT WALKS, PAVEMENTS, CURBS. ETC., EXCEPT WHERE WATER FLOWS ACROSS SAME

D. MAINTENANCE

MAINTENANCE PERIOD : THE MAINENANCE PERIOD SHALL BE FOR 1 1/2 DAYS BEGINNING ON THE DAY OF THE CHECK INSPECTION AFTER ALL WORK HAS BEEN INSTALLED AND APPROVED BY VICTORIA HOMES. THE MAINTENACE PERIOD MAY BE EXTENDED TO INICLUDE ANY ADDITIONAL TIME THAT MAY BE REQUIRED TO MEET THE REQUIREMENTS OF THE WORK SPECIFIED. THE GENERAL CARE AND MAINTENANCE OF ALL AREAS SHALL CONSIST OF PROPER WATERNIG, FERTILIZATION, WEEDING, RODENT CONTROL, CLEAN UP, ETC, ALL PLANT MATERIALS SHALL BE CHECKED AND MAINTAINED SAFETY : AS REQUIRED IN AN ONGOING PROGRAM TO ASSURE A SAFE ENVIRONMENT. TO MEET THE ENVIRONMENT

WATERING :: WATER ALL PLANTINGS TO ASSURE COMPLETE GERMINATION OF ALL SEEDED AREAS AND CONTINUED GROWTH OF THE PLANTS, AREAS THAT DO NOT HAVE ADEQUATE IRRIGATION COVERAGE OR WHICH MAY REQUIRE ADDITIONAL DEEP CONSTRUCTION, WATERING SHALL BE WATERED BY HAND AS REQUIRED. ADJU ALL IRRIGATION HEADS IN EACH AREA AND ZONE OF EXPOSURE SO THAT THE OPTIMUM AMOUNT OF WATER IS APPLIED AT THE PROPER TIMES WITHOUT OVERTHROW ONTO WALLS, WALKS, ETC.,

CULTIVATING AND WEEDING : CULTIVATE AND WEED ALL PLANTED AREAS AT REGULAR INTERVALS NOT TO EXCEED 15 DAYS. THE CONTRACTOR SHALL ELECT TO REMOVE SUCH CONCENTRATIONS MANUALLY OR BY AN APPROVED HERRICIDE PROGRAM, EXERCISE CARE WHEN CULTIVATING TO AVIOD DAMAGE TO ROOTS OF THE GROWING PLANTS, DAMAGED PLANTS OR AREAS SHALL BE REPAIRED OR REPLACED AT THECONTRACTORS EXPENSE

CHEMICAL HERBICIDES PEST & RODENT CONTROL : A CERTIFIED TECHNICIAN SHALL APPLY CHEMIC APPROVAL HERBICIDES TO CONTROL WEEDS AND INFESTATIONS AT THE OPTION OF THE OWNER AND UPON PRIOR APP BY THE GENERAL CONTRACTOR, THE CONTRACTOR SHALL TAKE THE NECESSARY STEPS TO ELIMINATE ANY RODENTS ENCOUNTERED ON SITE.

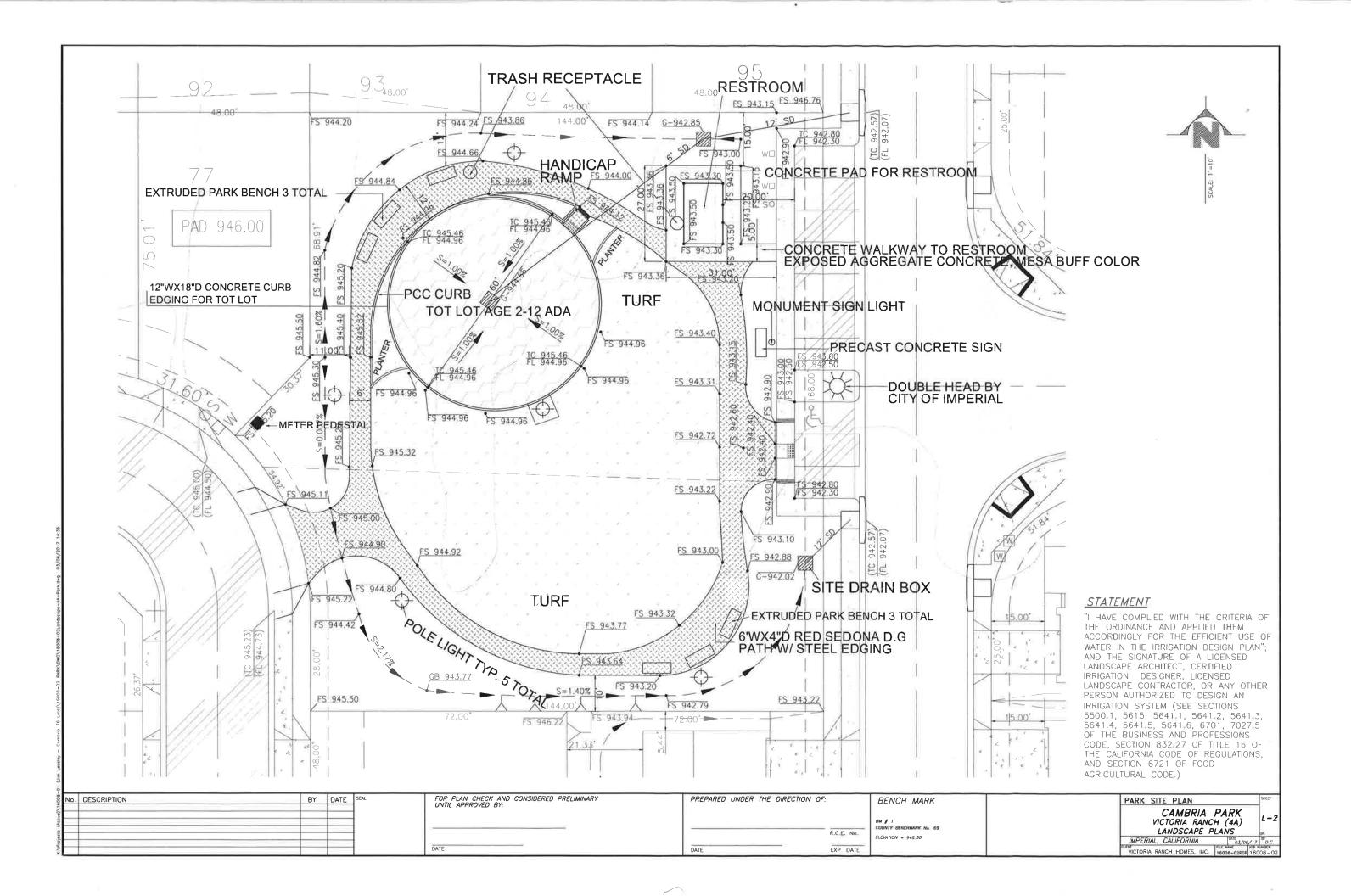
PRUNING : ALL PRUNING SHALL BE IN ACCORDANCE WITH ISA STANDARDS, DAMAGED, DEAD OR DRYING BRANCHES SHALL BE REMOVED BACK TO A POINT OF GROWTH, AT NO TIME SHALL TREES BE "TOPPED".


: FERTILIZE ALL TURF AREAS WITH COMMERCIAL FERTILIZER, 16-6-8 MINIMUM ANALYSIS, AT TURF FERTH UER THE RATE OF FIVE (5) POUNDS PER 1000 SQ. FT. OF AREA FINAL SITE REVIEW.

CLEAN-UP : DURING THE COURSE OF THE MAINTENANCE WORK, THE CONTRACTOR SHALL REMOVE SURPLUS MATERIALS AND DEBRIS FROM THE SITE AND SHALL MAINTAIN THE PREMISES IN A NEAT AND CLEAN CONDITION AT ALL TIMES.

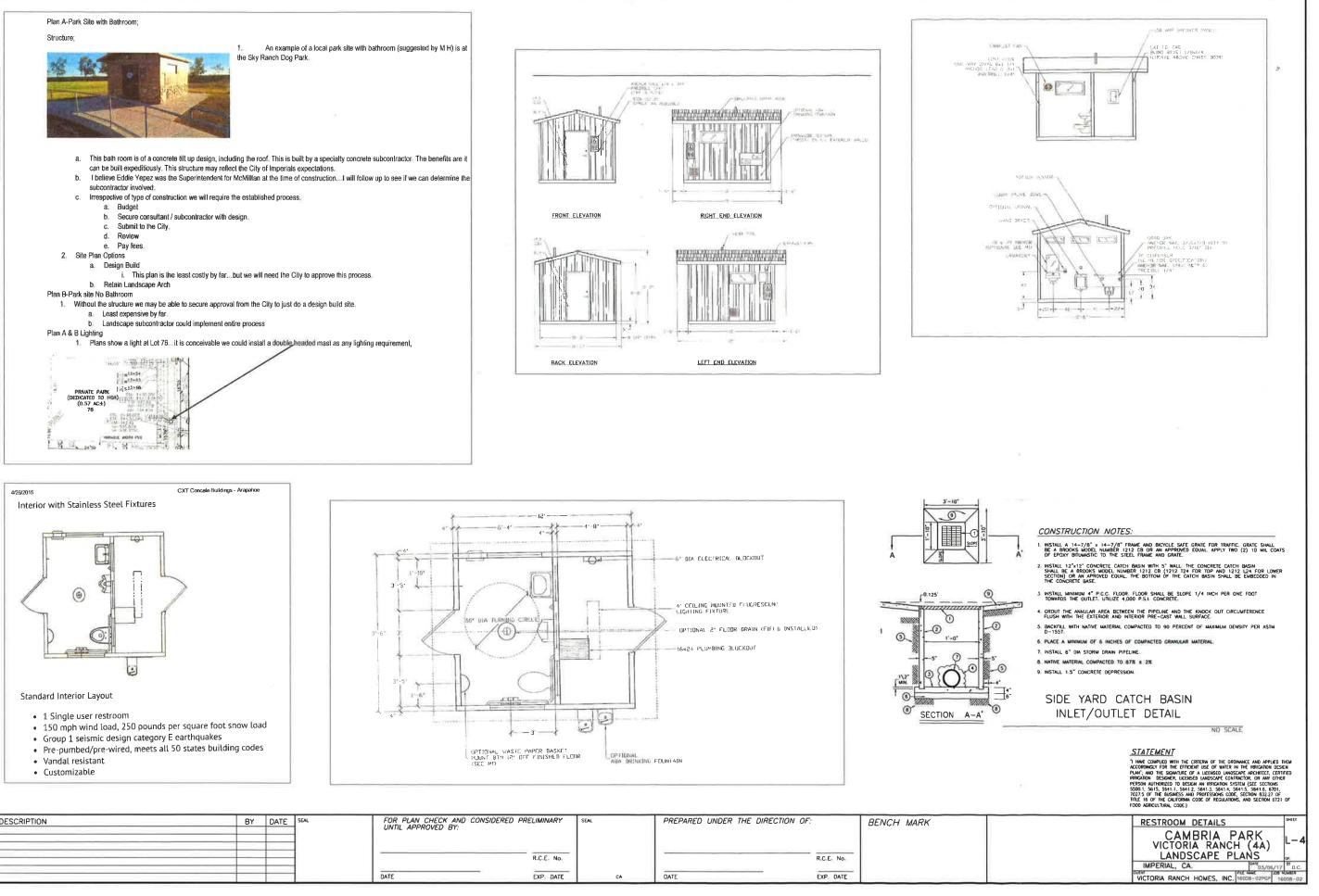
FINAL INSPECTION : WILL BE HELD AT THE END OF THE 90-DAY MAINTENANCE PERIOD

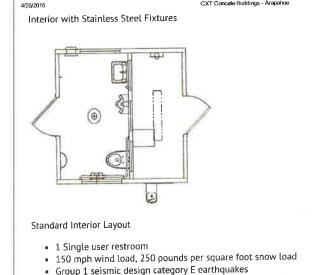
ACCORDINGLY FOR AND THE SIGNATUR DESIGNER, LICENSE DESIGN AN IRRIGAT 5641.4, 5641.5, 51 SECTION 832.27 01	WITH THE CRITERIA OF THE ORDINANCE AND APPLED THEM THE EFFICIENT USE OF WATER IN THE IRRICATION DESIGN PLO OF A ULCHNEOD WATER IN THE IRRICATION DESIGN PLO OF A ULCHNEOD WATER AND THE CRITERIA THE INTERNA- TOR AND A ULCHNEOD WATER AND A ULCHNEOD AND A ULCHNEOD IN SYSTEM (SEE SECTIONS SECON), 5615, 56415, 56412, 2 5416, 5701, 7027-5 OF THE BUSINESS AND PROTESSIONS CC THE 16 OF THE CALIFORMIA CODE OF REGULATIONS, AND FOOD AGRICULTURAL CODE.)	N ZED TO 56413,
	PLANTING SPECIFICATIONS	SHEET
	CAMBRIA PARK VICTORIA RANCH (4A) LANDSCAPE PLANS	L-11
	IMPERIAL, CALIFORNIA	D.C.
	VICTORIA RANCH HOMES, INC 16008-02PGP160	08-02

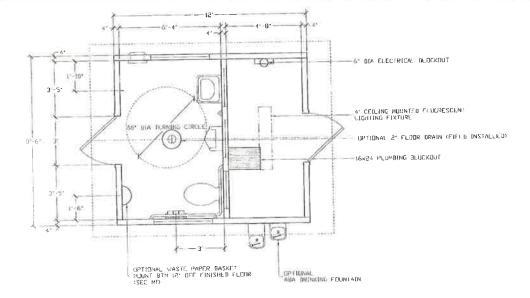


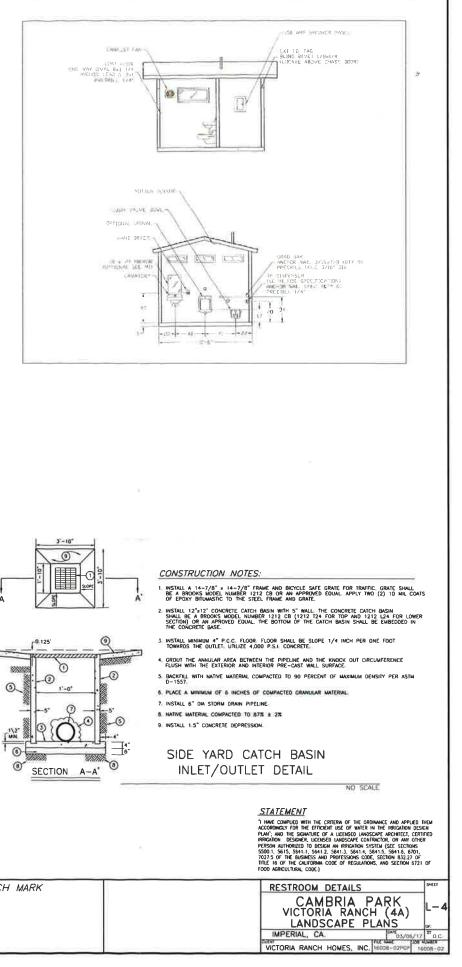


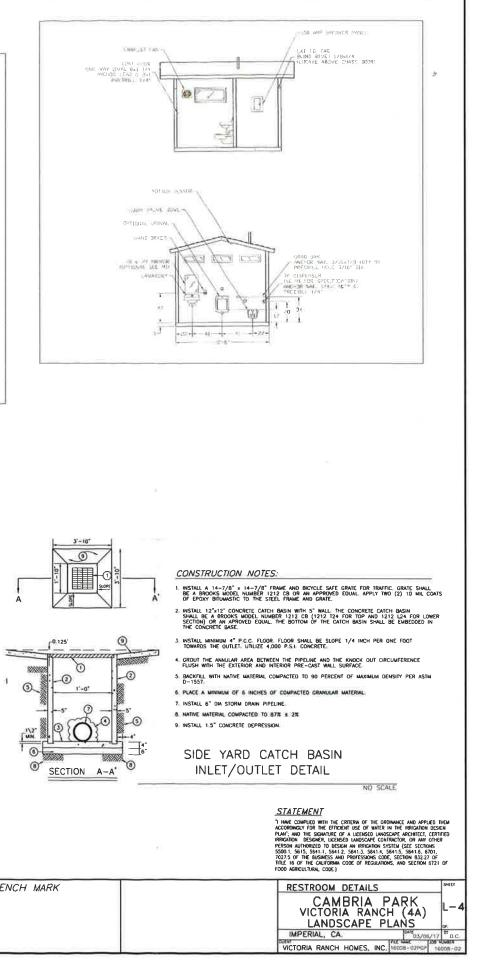
No	DESCRIPTION	BY	DATE	SEAL	FOR PLAN CHECK AND CONSIDERED PRELIMINARY UNTIL APPROVED BY:	SEAL	PREPARED UNDER THE DIRECTION OF:	BENCH MARK
_			-		UNTIL AFFROVED BI.			
_				-			R.C.E. No.	
_				-	DATE EXP. DATE		DATE EXP. DATE	











No	DESCRIPTION	BY	DATE	SEAL	FOR PLAN CHECK AND CONSIDERED PRELIMINARY UNTIL APPROVED BY:	SEAL	PREPARED UNDER THE DIRECTION OF:	BENCH MARK
				-				
E			-				R.C.E. No.	
-		-			DATE EXP. DATE	CA	DATE EXP. DATE	

PLANTING NOTES

1) ALL LANDSCAPING AND IRRIGATION TO BE INSTALLED BY OWNER OR OWNERS AGENT,

IN ACCORDANCE WITH ALL STATE AND LOCAL CODES AND REGULATIONS.

2) ALL LANDSCAPING SHALL BE MAINTAINED BY OWNER OR OWNERS AGENT.

3) ALL PLANTING SHALL BE CONTAINED WITHIN PROPERTY LINES OF THE LOT.
4) IRRIGATION AND PLANTING SHALL BE INSTALLED TO PROMOTE EFFICIENT USE OF WATER.

5) ALL STREET TREES AND ANY TREE WITHIN 8' FT. OF WALLS, HARDSCAPE, OR BUILDINGS SHALL BE INSTALLED WITH CITY APPROVED LINEAR 'BIO BARRIER' ROOT CONTROL BARRIERS.

6) ALL PLANTING LOCATIONS ARE APPROXIMATE. CONTRACTOR SHALL VERIFY ALL PLANT LOCATIONS WITH THE OWNER OR THE OWNERS REPRESENTATIVE PRIOR TO PLANTING. 7) ALL TREES SHALL BE DOUBLE STAKED PER LOCAL CODES.

8) REFER TO LANDSCAPE CONSTRUCTION DRAWINGS FOR PLANTING DETAILS AND SPECIFICATIONS.

9) TREE PLACEMENT MINIMUMS SHALL BE: 10' FROM LIGHT STANDARDS, POWER POLES, AND DRIVE APPROACHES AND 5' FROM FIRE HYDRANTS, UTILITIES AND PROPERTY LINES. NO TREES ALLOWED IN SWALES.

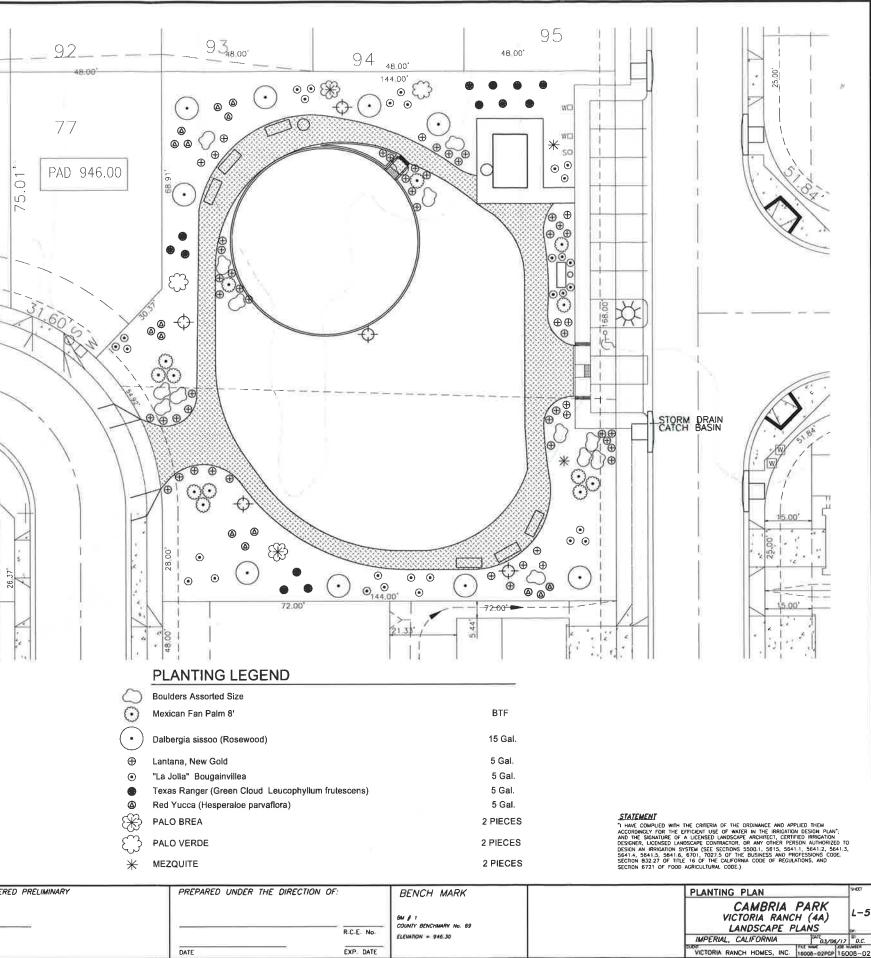
10) ALL 2:1 SLOPES SHALL BE PLANTED AND IRRIGATED PER CITY CODES AND REGULATIONS.

11) ALL IRRIGATION SYSTEMS SHALL BE INSTALLED PER ALL STATE AND CITY CODES AND REGULATIONS.

12) ALL LANDSCAPED AREAS SHALL BE PROVIDED WITH AN AUTOMATIC IRRIGATION SYSTEM THAT PROVIDES FULL COVERAGE OF ALL LANDSCAPING WHERE PLANT AREAS ARE VALVED ACCORDING TO THEIR HYDROZONE. REFER TO LANDSCAPE CONSTRUCTION DRAWING SET FOR IRRIGATION DETAILS AND SPECIFICATIONS.

13) ALL SHRUB PLANTER AREAS SHALL RECEIVE A 3" LAYER OF DOUBLE GRIND MEDIUM BARK MULCH THROUGHOUT (NO BARK MULCH IN DRAINAGE SWALE AREAS). CONTRACTOR TO PROVIDE A SAMPLE OF MULCH TO THE CITY LANDSCAPE ARCHITECT AT THE PRE-JOB MEETING.

14) ALL LANDSCAPED AREAS SHALL BE KEPT FREE FROM WEEDS AND DEBRIS AND MAINTAINED IN A HEALTHY, GROWING CONDITION AND SHALL RECEIVE REGULAR PRUNING, FERTILIZING, AND TRIMMING. ANY DAMAGED, DEAD, DISEASED, OR DECAYING PLANT MATERIAL SHALL BE REPLACED WITHIN 30 DAYS FROM THE DATE OF DAMAGE.



No	DESCRIPTION	BY	DATE	SEAL	FOR PLAN CHECK AND CONSIDERED PRELIMINARY UNTIL APPROVED BY:	PREPARED UNDER THE DIRECTION OF:	BENCH MARK	1
					DIVIL APPROVED BI.			1
							8W / 1	1
						R.C.E. No	COUNTY BENCHMARK No. 69	1
							ELEVATION = 946.30	1
			1		DATE	DATE EXP. DATE		

POINT OF CONNECTION MAKE IRRIGATION POINT OF CONNECTION INTO EXISTING MAIN LINE AFTER CONNECTION TO EXISTING SERVICE LINE TO SITE. VERIEY EXACT LOCATIONS IN THE FIELD AND ADJUST AS NECESSARY. MAXIMUM DEMAND IS 24 GPM, STATIC PRESSURE AT METER IS 4/35 PSI (INFORMATION IS ASSUMED SINCE PROJECT IS NOT YET BUILT), CONTRACTOR SHALL VERIEY STATIC PRESSURE AT P.O.C. AT THE PRE-JOB MEETING WITH THE CITY. CONTRACTOR SHALL NOT PROCEED WITH ANY RRIGATION INSTALLATION WORK UNTIL ANY AND ALL WATER SUPPLY AND PRESSURE ISSUES HAVE BEEN RESOLVED,

CONTROLLER INSTALL REGATION CONTROLLER ON PEDESTAL ON THE LOCATION SHOWN ON THE PLANS. FINAL CONTROLLER LOCATION TO BE APPROVED IN THE FIELD BY THE CITY OR IT'S REPRESENTATIVE. THE IRRIGATION CONTRACTOR SHALL COORDINATE 120V AC POWER TO THE FINAL CONTROLLER LOCATION WITH GENERAL CONTRACTOR NUNDOR ELECTRICAL CONTRACTOR AS NECESSARY, AND PAY ALL ASSOCIATED COSTS. THE IRRIGATION CONTRACTOR SHALL MAKE ALL FINAL CONNECTIONS PER LOCAL CODES. MOUNT, GROUND, AND WIRE ALL THE CONTROL COULD AND THE THE MANUFACTURERS DIRECTIONS. THESE PLANS, AND PER ALL LOCAL CODES. INSTALL ET SENSOR WITH CONTROLLER PER MANUFACTURERS DIRECTIONS.

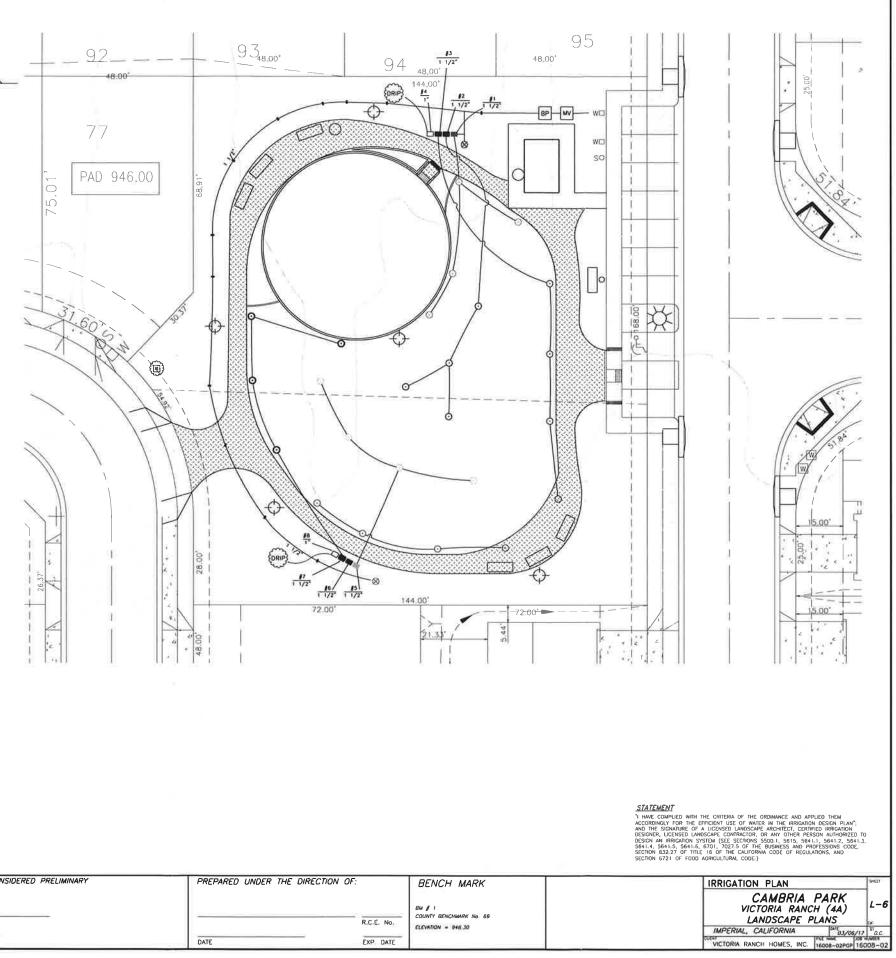
SLEEVING MAINLINE AND VALVES SHOWN OUTSIDE OF PLANTED AREAS FOR CLARITY ONLY. INSTALL ALL IRRIGATION EQUIPMENT IN ADJACENT PLANTED AREAS EXCEPT WHERE SLEEVING IS SHOWN ON THE PLANS. ALL PIPES AND WIRES THAT MUST RUN UNDER HARDSCAPE TO BE SLEEVED IN SCH 40 PVC SLEEVES ACCORDING TO THE SLEEVING CHART.

DRIP LINE SYSTEMS SHRUB AREAS AS SHOWN SHALL BE IRRIGATED WITH DRIP LINE IRRIGATION. INSTALL ALL DRIP LINE SYSTEMS PER THE MANUFACTURERS DIRECTIONS AND RECOMMENDATIONS. CONTRACTORS NOT FAMILIAR WITH DRIP LINE SYSTEM INSTALLATION SHALL CONTACT THE MANUFACTURERS REPRESENTATIVE PRIOR TO START OF WORK FOR ON-SITE PRODUCT AND INSTALLATION TRAINING.

POINT OF CONNECTION INFORMATION WATER TYPE - POTABLE BACKFLOW PREVENTER SIZE - 1* NUMBER OF VALVES - 15 ET SENSOR - 'CUIMATE LOGIC' AREA SHRUBS - 8,477 SQ. FT. AREA TURF - 17,044 SQ. FT. TOTAL AREA IRRIGATED - 13,400 SQ. FT.

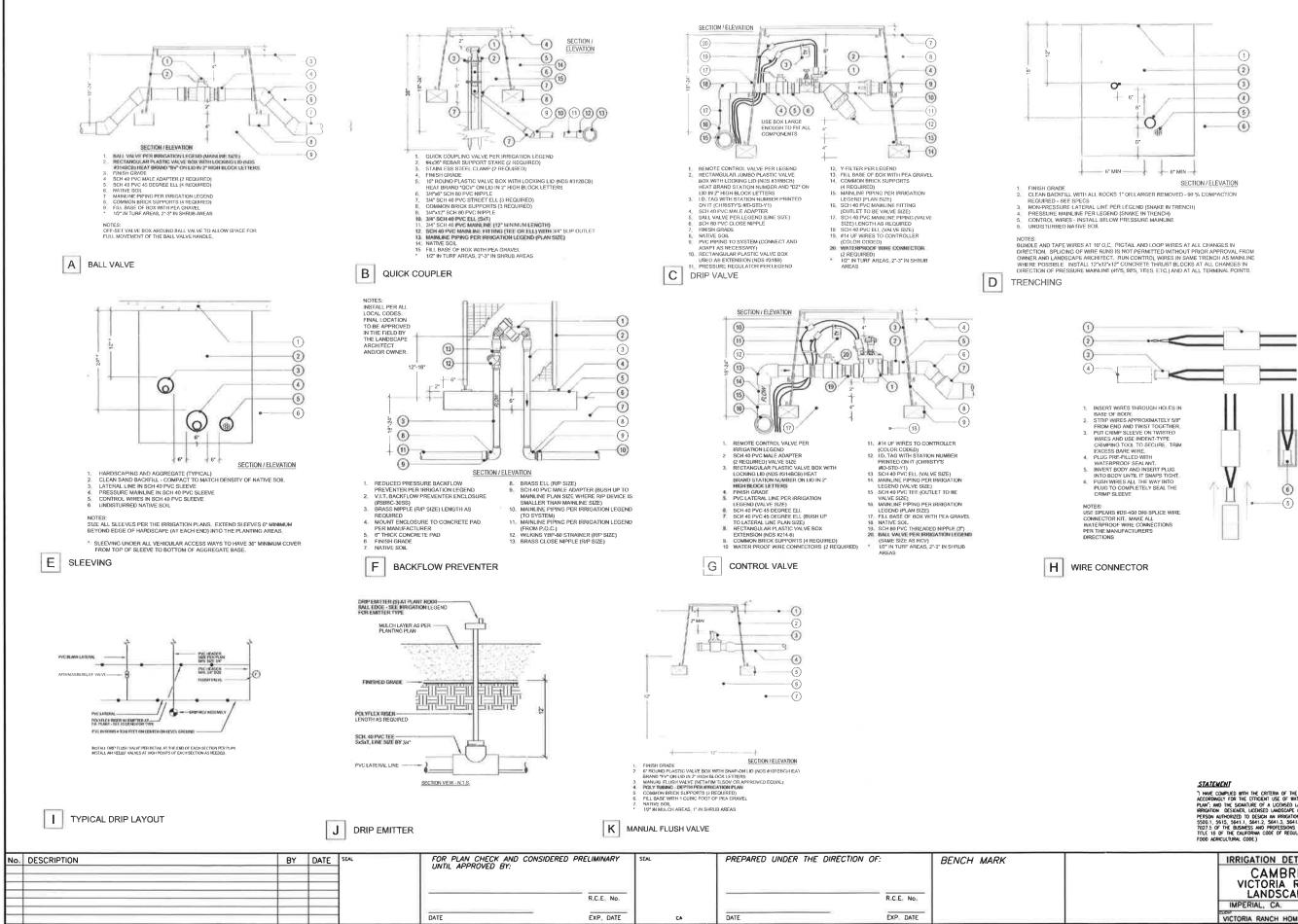
METER SIZE - 1" PRESSURE REGULATOR - NA MAXIMUM DEMAND 24 GPM CONTROLLER SIZE - 18 STATION STATIC PRESSURE AT METER - 75 PSI STATION # -----

			SPRINKLER LEG	END								
SYMBOL	MANUFACTU	IRER / MODEL NUMB	ER NOZZLE	RAD	PSI	FLOW-GPM				F	DETAIL	
			TURF ROTORS		1	1.4						
8 8 C	HUNTER / PGM	ROTORS	Q/T/H/F	33'	30	1 54	1.96	3.04	Ĵ.		5,99	A
-	3/4" PIPE	1 1/4" SLEEVE	PVC SLEEVING C	1/2" PIF	_	'		· ·	und			
					РЕ РЕ РЕ РЕ	5	C	ORE	5	CAL	ц тоц 1-8(27-2	Alert L FREE: 00 2600




No	DESCRIPTION	BY	DATE	SEAL	FOR PLAN CHECK AND CONSIDERED PRELIMINARY UNTIL APPROVED BY:	PREPARED UNDER THE DIRECTION OF:	BENCH MARK
-					UNIL AFFROVED BI:		
							BM # 1 COUNTY BENCHMARK No. 69
						R.C.E. No.	ELEVATION = 946 30
-					DATE	DATE EXP. DATE	NEEWIN IN HIGH TO AND A

SCALE



STAT	EMENT
	COMPLIED WITH THE CRITERIA OF THE ORDINANCE AND APPLIED THEM
	DINGLY FOR THE EFFICIENT USE OF WATER IN THE IRRIGATION DESIGN
PLAN";	AND THE SIGNATURE OF A LICENSED LANDSCAPE ARCHITECT, CERTIFIED
RRIGAT	ION DESIGNER, LICENSED LANDSCAPE CONTRACTOR, OR ANY OTHER
PERSO	AUTHORIZED TO DESIGN AN IRRIGATION SYSTEM (SEE SECTIONS
	5615, 5641.1, 5641.2, 5641.3, 5641.4, 5641.5, 5641.6, 6701.
7027 5	OF THE BUSINESS AND PROFESSIONS CODE, SECTION 832 27 OF
TITLE	5 OF THE CALIFORNIA CODE OF REGULATIONS, AND SECTION 6721 OF
	CRICULTURAL CODE.)

IRRIGATION DETAILS	940
CAMBRIA PARK VICTORIA RANCH (4A) LANDSCAPE PLANS	L-7
IMPERIAL, CA.	5/16 D.C.
VICTORIA RANCH HOMES, INC. 16008-02PCP	16008-02



CA

EXP DATE

VRIATE KASED ON TE REIN-CET.	JAN ET (in)	FEB ET (in)	MAR ET (in)	APR ET (in)	MAY ET (in)	JUN ET (ini	.A.t. ET (n)	AUG ET (m)	SEP ET (m	OCT ET (In)	NOV Ef (in)	DEC ET (in
25	2.2	2.7	3,7	4.5	4.6	5.4	6.2	6.1	4.7	3.7	2.5	2.0
CHEDULE	JAN	FEB	MAR	APR	MAY	JUN	JUL	AUG	SEP	OCT	NOV	DEC
PERMONIN	7	8	11	14	14	16	19	18	14	11	8	6
JN TIME (min.)	24.9	28.8	26.7	25.5	26.1	26.8	25.9	26 D	26.6	26.7	24.8	26.5
ES PER ZONE	1	1	1	1	1	1	1	1	1	3	1	1
S PER CYCLE	24.9	26.8	26.7	25 5	26.1	26.6	25.9	26.9	28.6	69	24.8	26.5

TROLLER	SCHE	DULE G	UIDELI	NE - ES	TABLIS	HED PL	ANTS			_		
FRATE BALED CH E RUNOFF, FL	JAN ET (In) 2.2	FEB ET (In) 2.7	MAR ET (n)	APR ET (in) 45	NAY ET (m) 4.6	JUN E7 (in) 5,4	JUL ET (in) 6.2	AUKG ET (in) 6.1	SEP ET (in) 4.7	OCT ET (in) 3 7	NOV ET (m) 2.5	DEC ET (in 2.0
CHEDULE	JAN	FEB	MAR	APR	MAY	JUN	JUL	AUG	SEP	OCT	NOV	DEC
PERMONIH	3	3	4	5	5	0	7	8	5	4	3	2
IN TIME (mm)	58.2	71.A	73.4	71,4	73 D	714	70.3	80.7	74.6	73.4	66.1	79.4
S PER ZONE	2	2	2	2	2	2	2	2	2	2	2	2
PER CYCLE	29.1	35.7	36.7	357	38.5	55.7	35 1	JUD	37.3	36.7	33.1	39.7

STATEMENT 1 HAVE COMPLED WITH THE CRITERIA OF THE ORDINANCE AND APPLIED THEM ACCORDINGLY FOR THE EFFICIENT USE OF WATER IN THE IRRIGATION DESIGN PLAN', AND THE SIGNATURE OF A LICENSED LANDSCAPE ARCHTECT, CERTIFIED IRRIGATION DESIGNER, LICENSED LANDSCAPE CONTRACTOR, OR ANY OTHER PERSON AUTHORIZED TO DESIGN AN IRRIGATION SYSTEM (SEE SECTIONS 5500.1, 5615, 5641.1, 5641.2, 5641.3, 5641.4, 5641.5, 5641.6, 5701, 7027.5 OF THE BUSINESS AND PROFESSIONS CODE, SECTION 832.27 OF THE IS OF THE CALIFORNIA CODE OF REGULATIONS, AND SECTION 6721 OF FOOD AGRICULTURAL CODE.) IRRIGATION DETAILS

CAMBRIA PARK VICTORIA RANCH (4A) LANDSCAPE PLANS IMPERIAL, CA. ACTORIA RANCH HOMES, INC. 16008-02

RRIGATION NOTES

1. GENERAL - ALL WORK SHALL BE IN ACCORDANCE WITH APPLICABLE CODES AND THESE PLANS. THE CONTRACTOR SHALL POSSES A C-27 LICENSE AND SHALL APPLY FOR ALL PERMITS AND PAY SAME.

1.A. THE CONTRACTOR SHALL VERIFY ALL CONDITIONS AND DIMENSIONS SHOWN ON THE PLANS AT THE SITE PRIOR TO COMMENCEMENT OF ANY WORK UNDER THIS CONTRACT.

1.B THE CONTRACTOR SHALL CARRY ALL WORKERS COMPENSATION, PUBLIC LIABILITY AND PROPERTY DAMAGE INSURANCE, AS REQUIRED BY THE OWNER ANDIOR GOVERNING AGENCY

2. SCOPE OF WORK - UNLESS OTHERWISE SPECIFIED, THE CONSTRUCTION OF IRRIGATION SYSTEMS SHALL INCLUDE THE FURNISHING, INSTALLING AND TESTING OF ALL POINTS OF CONNECTION, BACKFLOW DEVICES, AND MAINLINE; AND THE FURNISHING AND INSTALLING OF CONTROLLERS, ELECTRIC CONTROL VALVES, OTHER SPECIFIED VALVES, LATERAL LINES, RISERS AND FITTINGS, SPRINKLER HEADS, AND DRIP LINES; AND EXCAVATION AND BACKFILL AND ALL OTHER WORK IN ACCORDANCE WITH THESP FLAND, DETAILS, AND NOT, THE CONTRACTOR SHALL FURNISH ALL LABOR, MATERIAL, EQUIPMENT PROPERTY, TRANSPORTATION, AND PERFORM ALL OPERATIONS REQUIRED FOR A COMPLETE AND OPERABLE IRRIGATION SYSTEM AS INDICATED ON, OR REASONABLY IMPLIED BY THE DRAWINOS, DETAILS, AND NOTES, INCLUDED AS A PART. OF THE IRRIGATION WORK, BUT NOT LIMITED BY IT, ARE THE FOLLOWING

2A... INSTALL COMPLETE OPERABLE INDEPENDENT IRRIGATION SYSTEMS PER THE PLANS, DETAILS, LEGENDS, AND NOTES.

2.8. ALL IRRIGATION WORK SHALL BE GUARANTEED BY THE CONTRACTOR AS TO MATERIAL AND WORKMANSHP, INCLUDING SETTLING OF BACKFILLED TRENCHES BELOW GRADE FOR A PERIOD OF ONE YEAR FOLLOWING THE DATE OF FINAL ACCEPTANCE OF THE WORK.

3. CHECK AND VERIFY ALL SITE CONDITIONS AND UTILITY LOCATIONS PRIOR TOANY SITE WORK IF IT IS FOUND THAT THE SITE VARIES FROM THE DRAWINGS, NOTIFY THE VICTORIA HOMES. VICTORIA HOMES SHALL DECIDE ALL OUESTIONS RELATING TO THE INTERPRETATION OF THE DRAWINGS AND THE ACCEPTABLE FULFILLMENT OF THE CONTRACT.

 $4_{\rm S}$ — COORDINATE ALL IRRIGATION WORK WITH PLANTING AND GRADING OPERATIONS TO AVOID ANY CONFLICT WITH PLANTING PITS, DRAINAGE, SWALES, ETC.,

5. PIPING SHOWN ON THE PLANS IS ESSENTIALLY DIAGRAMMATIC. CONTRACTOR SHALL ROUTE PIPING TO AVOID CONFLICT WITH STATIONARY ELEMENTS AND IN SUCH A MANNER AS TO CONFORM WITH THE VARIOUS DETAILS AND DESIGN INTENT OF THESE PLANS. WHERE TREES, LIGHT STANDARDS, OR OTHER PHYSICAL OBSTRUCTIONS EXIST, THE PIPING AND SPRINKLER HEAD LOCATIONS SHALL BE ADJUSTED AND I OR RELOCATED AS NECESSARY TO OBTAIN FULL COVERAGE WITH MINIMAL OVERSPRAY.

6. THE CONTRACTOR SHALL AT ALL TIMES PROTECT HIS WORK FROM DAMAGE AND THEFT AND REPLACE ALL DAMAGED OR STOLEN PARTS AT HIS EXPENSE UNTIL THE WORK 15 ACCEPTED IN WRITING BY THE OWNER AND/OR GOVERNING AGENCY.

- 7. EXTREME CARE SHALL BE EXERCISED IN EXCAVATING AND WORKING NEAR EXISTING UTILITIES, CONTRACTOR SHALL VERIFY THE LOCATION AND CONDITION OF ALL UTILITIES AND BE RESPONSIBLE FOR ANY DAMAGE. CONTRACTOR WALL CONTACT UNDERGRQUND SERVICE ALERT A MINIMUM OF TWO WORKING DAYS PRIOR TO DIGGING, CALL TOLL FREE 811.
- 8 THE CONTRACTOR WALL KEEP THE PREMISES CLEAN AND FREE OF EXCESS EQUIPMENT, MATERIALS, AND RUBBISH INCIDENTAL TO HIS WORK.
- 9. THE IRRIGATION DESIGN IS BASED ON THE METER AND/OR POINT OF CONNECTION SIZE AND WATER PRESSURE INDICATED ON THE WATER SOURCE/POINT OF CONNECTION NOTE ON THE PLANS. CONTRACTOR SHALL VERIFY THE PRESSURE PRIOR TO CONSTRUCTION. SHOULD A DISCREPANCY EXIST, NOTIFY THE LANDSCAPE ARCHITECT PRIOR TO BEGINNING CONSTRUCTION. DO NOT PROCEED WITH ANY IRRIGATION INSTALLATION WORK UNTIL ANY AND ALL WATER SUPPLY AND PRESSURE ISSUES HAVE BEEN RESOLVED.
- CONTRACTOR SHALL MAKE POINTIS) OF CONNECTION (POC) AS NOTED ON THE PLANS, ALL FEES AND LOCAL REQUIREMENTS SHAU BE THE RESPONSIBILITY OF THE GENERAL CONTRACTOR.
 IRRIGATION CONTRACTOR SHALL COORDINATE 12W AC POWER TO FINAL CONTRACTOR AS NECESSARY. IRRIGATION CONTRACTOR SHALL PAY ALL ASBOCIATED FEES FOR ELECTRICAL SERVICE. IRRIGATION CONTRACTOR SHALL BE RESPONSIBLE FOR MAKING ALL FINAL CONTROLEE CONNECTIONS PER L WCO DES
- 11. CONTRACTOR SHALL PROVIDE ALL EQUIPMENT REQUIRED TO PERFORM A MAINLINE PRESSURE TEST, THE HYDROSTATIC TEST SHALL HOLD A MINIMUM OF 150 PSIFOR 3 HOURS OR MORE. CONTRACTOR SHALL CONTACT THE OWNERS REPRESENTATIVE A MINIMUM OF 48 HOURS IN ADVANCE OF THE TEST FOR CERTIFICATION.
- 12. CONTRACTOR SHALL THOROUGHLY FLUSH THE ENTIRE MAINLINE PRIOR TO INSTALLING REMOTE CONTROL VALVES. ALL LATERAL LINES SHALL BE COMPLETELY FLUSHED PRIOR TO INSTALLING HEADS AND NOZZLES. FOR DRIP SYSTEMS, ALL PIPING I TUBING DOWNSTREAM OF THE CONTROL VALVE SHALL BE THOROUGHLY FLUSHED PRIOR TO 'CLOSING' SYSTEM (OR GRID SYSTEMS), OR BEFORE INSTALLING FLUSH VALVES.
- 13. ALL WIRES SHALL BE SOLID ,COPPER, PLASTIC INSULATED, U,F., DIRECT BURIAL WIRE, ALL COMMON WIRE SHALL BE AWG #14 WHITE; ALL CONTROL WIRES SHALL BE AWG #14 RED OR BLACK. CONTROLLERS SHALL HAVE SEPARATE COLOR CODED COMMON WIRES AND CONTROL WIRES WHEN TWO OR MORE CONTROLLERS ARE ON THE PROJECT.

- 14. ALL CONTROL WIRES AND IRRIGATION PIPING THAT RUNS UNDER HARDSCAPE/PAVING SHALL BE ENCASED IN PVC SLEEVES PER THE LEGEND. SLEEVES SHALL BE SIZED ACCORDING TO THE SLEEVING GHART ON THE PLANS, SLEEVES SHALL BE STRAIGHT RUNS OF PVC PIPE WITH NO FITTINGS INSTALLED UNDER HARDSCAPED AREAS, IF WIDTH OF HARDSCAPE EXCEEDS A FULL LENGTH OF PIPE, WE BELLED END CONNECTION OR COUPLER WITHIN SLEEVE, ENSURING SLEEVE IS LARGE ENOUGH FOR THE ADDED DIAMETER OF THE CONNECTION.
- 15. THE FINAL LOCATION FOR CONTROL VALVES AND QUICK COUPLERS SHALL BE APPPOVED IN THE FIELD BY THE CONTRACTOR OR THE OWNER'S AUTHORIZED REPRESENTATIVE, ALL VALVES AND QUICK COUPLERS SHALL BE LOCATED IN SHRUB AREAS WHEREVER POSSIBLE.
- THE CONTRACTOR SHALL HEAT BRAND VALVE NUMBERS OR OTHER MARKINGS AS CALLED FOR IN THE IRRIGATION DETAILS ON INSIDE AND OUTSIDE OF ALL VALVE BOX LIDS.
- 17. ALL BRASS OR GALVANIZED CONNECTIONS SHALL BE COATED EITH TEFLON TAPE OR APPROPRIATE PIPE JOINT COMPOUND. ALL PVC TO PVC THREADED CONNECTIONS SHALL BE COATED WITH FFLON TAPE. NO PIPE DOPE IS ALLOWED AT VALVE OR SPRINKLER HEAD CONNECTIONS. ANY PVC TO METAL CONNECTIONS SHALL BE MADE WITH A MALE THREADED PVC FITTING AND A FEMALE THREADED METAL FITTING.
- ALL PVC SOLVENT-WELD CONNECTIONS SHALL BE MADE WITH SOLVENT-WELD MATERIALS AS RECOMMENDED BY THE PIPE MANUFACTURER, SOLVENT-WELD PRIMER SHALL BE APPLIED AT ALL CONNECTIONS.
- 19. LOW HEAD DRAINAGE WILL NOT BE ALLOWED, CONTRACTORS DETERMINE IN THE FIELD WHICH HEADS DRAIN AFTER THE VALVE IS SHUT OFF CONTRACTORS SHALL PROVIDE AND INSTALL ADDITIONAL IN-LINE CHECK VALVES AS NEEDED AT NO ADDITIONAL COST TO THE OWNED
- VALVES AS NEEDED AT NO ADDITIONAL CAST TO THE OWNER 20. ALL PRESSURE SUPPLY LINES AND CONTROL WIRES TO HAVE 18" MINIMUM COVER. ALL LATERAL LINES TO HAVE 12" MINIMUM COVER. FOR RECYCLED WATER SYSTEMS, PIPE DEPTH TO BE DETERMINED BY THE LOCAL GOVERNING AGENCY
- 21. MAINLINE AND WIRE SLEEVING TO HAVE 24" MINIMUM COVER FROM TOP OF SLEEVE TO BOTTOM OF AGGREGATE BASE. MAINLINE AND WIRE SLEEVING UNDER ALL VEHICULAR ACCESS WAYS TO HAVE 36" MINIMUM COVER FROM TOP OF SLEEVE TO BOTTOM OF AGGREGATE BASE. LATERAL LINE SLEEVING TO HAVE 12" MINIMUM COVER FROM TOP OF SLEEVE TO BOTTOM OF AGGREGATE BASE. LATERAL LINE SLEEVING UNDER ALL VEHICULAR ACCESS WAYS TO HAVE 3W MINIMUM COVER FROM TOP OF SLEEVE TO BOTTOM OF AGGREGATE BASE. LATERAL LINE SLEEVING UNDER ALL VEHICULAR ACCESS WAYS TO HAVE
- SHALL INSTALL SLEEVING UNDER ALL HARDSCAPE 38° WIDE OR GREATER. DUE TO GRAPHIC CLARITY, NOT ALL SLEEVES MAY BE SHOWN ON THE FUNS, CONTRACTOR SHALL INSTALL ALL SLEEVING PRIOR TO HARDSCAPE AND PAVING INSTALLATION.
- 22. THE DRIP LINE IS TO BE BURIED 2- TO 3" BELOW FINISH GRADE AND LAID OUT ACCORDING TO THE SPACINGS AS DEPICTED ON THE DRAWLNGS, FINAL LAYOUT WILL BE IN ACCORDANCE WITH THE PLANT MATERIAL LAYOUT, IRRIGATION CONTRACTOR SHALL COORDINATE WITH LANDSCAPE CONTRACTOR, CONTRACTOR OF DENSURE THAT ALL DRIP EMITTERS ARE LOCATED ON THE 'HIGH' SIDE OF EACH PLANT IN SLOPE CONDITIONS OF 3% OR GREATER, ALL DRIP LINE IS TO BE COVERED WITH A 3" MINIMUM LAYER OF MULCH AS SPECIFIED ON THE LANDSCAPE PLANS.
- 23 FINE TUNE EACH CONTROL VALVE FOR OPTIMUM OPERATION. THIS SHALL BE DONE BY TURNING DOWN THE FLOW CONTROL OF THE VALVE UNTIL SYSTEM PERFORMANCE STARTS TO SUFFER, AT THAT POINT, OPEN UP VALVE FLOW CONTROL ABOUT ONE-HALF TURN OR UNTIL THE VALVE IS JUST OPEN ENOUGH FOR DESIRED OPERATION.
- 24. CONTRACTOR SHALL INSTALL 2 EXTRA WIRES FROM CONTROLLER(S) TO EACH END OF THE MAINLINE, WIRES SHALL COME UP INTO ALL VALVE BOXES ALONG THE MAINLINE PATH WITH 36" EXPANSION COILS IN EACH BOX. SPARE WIRES SHALL BE COLOR-CODED DIFFERENTLY THAN OTHER CONTROL WIRES FOR EACH CONTROLLER.
- UPON COMPLETION OF THE PROJECT, THE CONTRACTOR IS TO TURN OVER TO THE OWNER THE FOLLOWING:
- 25,A, A REPRODUCIBLE SET OF "AS-BUILT" DRAWINGS AND CONTROLLER CHART.
- 25,B, 2 KEYS FOR EACH CONTROLLER/CONTROLLER ENCLOSURE (AS APPLICABLE).
- 25 C, 2 QUICK COUPLER KEYS AND MATCHING HOSE SWIVELS.
- 25.D, 10 OF EACH DRIP EMITTER 1 FLUSH VALVE/DRIP WSEM APPARATUS SPECIFIED (AS APPLICABLE)...

25 E, 100' OF EACH DRIP LINE TUBING SPECIFIED (AS APPLICABLE)

- 26. RECORD DRAWINGS -THE CONTRACTOR SMALL PROVIDE AND KEEP UP TO DATE A COMPLETE RECORD SET OF PRINTS WHICH SHALL BE CORRECTED DAILY AND SHOW EVERY CHANGE FROM THE ORIGINAL DRAWINGS, PRIOR TO FINAL INSPECTION. THE CONTRACTOR SHALL TRANSCRIBE ALL INFORMATION FROM THE RECORD SET TO A BLACK-LINE PRINT PROCURED FROM THE OWNER. ALL WORK SHALL BE NEAT AND LEGIBLE, LOCATING THE FOLLOWING ITEMS FROM PERMANENT POINTS OF REFERENCE: SHUT-OFF VALVES, MAINLINE AND CONTROL WIRE ROUTING, POC, BACKFLOW DEVICE, CONTROL VALVES, CONTROLLER, QUICK COUPLING VALVES, AND OTHER PERTINENT UNDERGOUND ITEMS.
- 27. "CONTROLLER CHART" UPON APPROVAL OF THE FINAL RECORD DRAWINGS. PROVIDE ONE CHART FOR EACH CONTROLLER INSTALLED.
 - 27.A, THE CHART IS TO BE A REDUCED COPY OF THE APPROVED RECORD DRAWING (A BLACK-LINE PRINT REDUCED TO THE MAXIMUM SIZE THE CONTROLLER DOOR WILL ALLOW, COLORED WITH A DIFFERENT COLOR FOR EACH VALVE STATION'S AREA OF COVERAGE).

- 27.B, WHEN COMPLETED AND APPROVED, THE CHART SHALL BE LAMINATED BETWEEN TWO (2) PIECES OF 20 MIL, CLEAR PLASTIC AND MOUNTED ON THE INSUE OF THE CONTROLLER DOOR USING VELCRO TAPE OR EQUAL
- 28 DRIP LINE IRRIGATION
 - 28.A, DRIP LINE TUBING IS SHOWN ON THE PLANS IN THE SUGGESTED LAYOUT, CONTRACTOR SHALL ADJUST LAYOUT AS DETERMINED NECESSARY IN THE FIELD TO MATCH THE ACTUAL SITE CONDITIONS DIMENSIONS, ETC.

28.B, ALL DRIP LINE SYSTEMS SHALL BE INSTALLED PER THE MANUFACTURERS' RECOMMENDATIONS AND DIRECTIONS. THIS SHALL INCLUDE, BUT NOT BE LIMITED TO SOIL TYPE CONSIDERATION, PLANT TYPE CONSIDERATION, SLOPES, TYPICAL TUBING LAYOUT, SUPPLY HEADERS, FLUSH HEADERS, AIR-RELEASE VALVES, FLUSH VALVES, SOIL STAPLES, AND OPERATION INDICATORS, ETC.

- 28.C, EACH DRIP LINE SYSTEM SHALL HAVE A DRIP ZONE VALVE ASSEMBLY THAT INCLUDES A PRESSURE REGULATOR AND IN-LINE FILTER PER THE IRRIGATION LEGEND.
- 28.D, EXTEND PVC LATERAL LINE PIPING PER IRRIGATION LEGEND FROM THE DRIP ZONE VALVE INTO THE PLANTING AREAS. ALL SUPPLY HEADERS AND FLUSH HEADERS SHALL BE PVC PIPING OR DRIP LINE TUBING AS SPECIFIED ON THE DRAWINGS.
- 28.E., CONNECTTHE DRIP LINE TUBING INTO THE PVC I POLY TUBING HEADERS PER THE MANUFACTURER'S DIRECTIONS, USING FITTINGS AS SUPPLIED BY THE MANUFACTURER OF THE DRIP LINE TUBING.
- 28,F, DRIP LINE TUBING RUNS SHALL BE SPACED AT APPROXIMATELY 18" O.C. OR AS NOTED ON THE PLANS.
- 28.G, TUBING SHALL RUN GENERALLY PARALLEL TO THE LONG AXIS OF THE PLANTING AREAS, THE EXCEPTION TO THIS WOULD BE SLOPED AREAS WHERE THE TUBING WALL RUN PARALLEL TO THE SLOPE CONTOURS.
- 28.H, FLUSH VALVES SHALL BE INSTALLED A THE TERMINAL ENDS AND/OR LOW PUINTS OF ZONES IN ALL DIRECTIONS, AIR RELEASE VALVES, WHERE REQUIRED FOR BURIED SYSTEMS, SHALL BE INSTALLED ATTHE HIGH POINTS OF EACH ZONE, REFER TO THE MANUFACTURER'S DIRECTIONS FOR THE QUANTITY OF FLUSH VALVES AND AIR-RELEASE VALVES RECOMMENDED FOR EACH ZONE.
- 28.1, DRIP LINE TUBING SHALL BE BURIED 2'4" DEEP, STAPLED DOWN, AND COVERED WITH MULCH PER THE PLANTING PLAN.
- 28.J. EAGH DRIP LINE ZONE SHALL INCLUDE AN OPERATION INDICATOR THE OPERATION INDICATOR SHALL BE INSTALL AT THE FARTHEST POINT AWAY FROM THE ZONE DRIP VALVE ASSEMBLY.
- 28.K, ALL FITTINGS USED FOR DRIP LINE TUBING CONNECTIONS AND DRIP LINE TUBING TO PVC CONNECTIONS SHALL BE AS PRODUCED AND SUPPLIED BY THE MANUFACTURER OF THE DRIP LINE TUBING.

No. DESCRIPTION	BY	DATE	SEAL	FOR PLAN CHECK AND CONSIDERED PRELIMINARY UNTIL APPROVED BY:	SEAL	PREPARED UNDER THE DIRECTION OF:	BENCH MARK
				R.C.E. No.			BM # 1 COUNTY BENCHMARK No. 69 ELEVATION = 946.30
				DATE EXP. DATE		DATE EXP DATE	

STATEMENT THAVE COMPLED WITH THE GRITERIA OF THE ORDINANCE AND APPLIED THEM ACCORDINGLY FOR THE EFFICIENT USE OF WATER IN THE IRRIGATION DESIGN PLAN'; AND THE SIGNATURE OF A LICENEED LANDSCAFE ARCHITECT. CERTIFIED IRRIGATION DESIGN AN IRRIGATION SYSTEM (SEE SECTIONS 5500.1, 5615, 5641.1, 5641.2, 5641.3, 5641.4, 5641.5, 5641.6, 6701, 7027.6 OF THE BUSINESS AND PROFESSIONS CODE, SECTION 832.27 OF THICE 16 OF THE CALIFORMIC CODE OF REGULATIONS, AND SECTION 6721 OF FOOD ACRICULTURAL CODE.)	
IRRIGATION SPECIFICATIONS	
CAMBRIA PARK VICTORIA RANCH (4A) LANDSCAPE PLANS	9
IMPERIAL, CALIFORNIA	2
VICTORIA RANCH HOMES, INC. 16008-02PCP 16008-1)2

AGREEMENT FOR CONSTRUCTION CAMBRIA PARK

This agreement, made and entered into between the City of Imperial, a municipal corporation, hereinafter referred to as "City" and VR Cambria, Inc., hereinafter referred to as "Builder."

WITNESSETH:

WHEREAS, the property is more particularly described in the attached Exhibit "A".

NOW, THEREFORE, for and in consideration of the mutual covenants and conditions herein, City and Builder agree as follows:

- Contract Amount and Schedule of Payments-The cost of completion of the basic park site at the Project is \$165,760.60. The cost of completion of the "Option 3 (Kompan)" version of the park site at the project, constructed using prevailing wages, is \$557,412.00. As payment for the requested upgrade of the Project, City agrees to pay the difference, in the amount of \$391,651.40 (Three Hundred Ninety-Two Thousand Two Hundred and Fifty-One Dollars), between the basic and the desired upgraded version. This \$391,651.40 is the Contract Amount. City will pay the Contract Amount according to the following schedule:
- 40% of Contract Amount when Builder orders playground equipment for the Project. This amount is \$156,660.56.
- 5% of Contract Amount when Builder orders pre-fabricated bathroom for the Project. This amount is \$19,582.57
- 10% of Contract Amount when Builder completes grading of the Project. This amount is \$39,165.14
- 10% of Contract Amount when underground utilities are installed by Builder. This amount is \$39,165.14
- 10% of Contract Amount when playground equipment is installed by Builder. This amount is \$39,165.14
- 15% of Contract Amount when landscaping is completed by Builder. This amount is
- \$58,747.71
- 10% of Contract Amount at final inspection. This amount is \$39,165.14

City shall make timely payments to Builder for that portion of the work on the Project satisfactorily performed in the preceding month completed in accordance with the schedule set forth above and as approved by Builder, Architect, and City.

- 2. Prevailing Wages-Not less than the general prevailing rate of per diem wages for work of a similar character in the locality in which this contract is to be performed, and not less than the general prevailing rate of per diem wages for holiday and overtime work fixed as provided in Chapter 1 (commencing with Section 1720) or Part 7, Division 2 of the labor code, shall be paid to all workers employed on this work. Should the prevailing wage rate be increased, decreased, or eliminated a corresponding adjustment shall be made to the price which shall reflect the effect of that change in or elimination of the prevailing wage rate. A copy of the applicable rate of per diem wages is on file in the office of the City Clerk, 420 South Imperial Avenue, Imperial, California. The Project Builder must also comply with statutory requirements relating to certified copies of payroll and maintenance records, and availability for inspection of same. Project Builder must also comply with statutory requirements relating to employment of apprentices.
- 3. Schedules-For purposes of scheduling the work, Builder may periodically develop and modify Project schedule(s). Builder retains the right to modify said schedule(s), change work sequence and priorities, and to otherwise schedule the work so as to achieve timely Project completion, so long as such modifications, changes in sequence, etc. are not arbitrary and capricious, and do not unduly delay completion of the Project. The Project shall be completed no later than December 15, 2017.
- 4. Time Extensions-If Builder is delayed in the performance of the Project by conditions that could not be foreseen by Builder and/or that are beyond the reasonable control of Builder, then City shall grant Builder a reasonable extension of time to complete the Project; Builder will apply in writing for such an extension within a reasonable time of communicating the commencement of the delay.
- 5. Safety-Builder agrees to comply with prevailing federal, state, and local safety regulations.
- 6. Supervision and Authority-Builder shall provide at all times competent and continuous supervision of its work on the Project. Supervisory personnel shall understand and be knowledgeable of their scope of work on the Project, including plans, specifications, and other contract documents as appropriate, and be able, with reasonable fluency, to understand and communicate in English with Builder's job superintendent.
- 7. Suspension-Builder may, for its convenience or by direction, suspend its work on the Project, either in whole or in part, at any time upon written notice to City stating the nature, effective date, and anticipated duration of such suspension. The Contract Amount shall be reasonably adjusted if the cost of the Project is increased or decreased by reason of such suspension to the extent that Builder provides reasonable evidence of increased costs and also notifies City of costs within 30 days of Builder's issuance of the notice of suspension of work.

- 8. Indemnification-To the fullest extent permitted by law, the Builder shall indemnify, defend, and hold harmless City, and their respective officials, officers, agents, and employees from and against any and all claims, demands, damages, liabilities, expenses, and reasonable attorney's fees incurred by City arising out of or in any way related to the performance of Builder's obligations under the Agreement, save and except for any liability for damages for death or bodily injury to persons, injury to property, or any other loss, damage, or expense arising from the sole and exclusive negligence or willful misconduct of City or its agents, officers, employees, and assigns. The Builder's obligation under this article does not include any dispute that may arise between the Parties as to breach or alleged breach of the Agreement by City.
- 9. Insurance-Without limiting Builder's indemnification of City, and prior to commencement of Work, Builder shall obtain, provide and maintain at its own expense during the term of this Agreement, policies of insurance of the type and amounts described below and in a form satisfactory to City.

1. General liability insurance. Builder shall maintain commercial general liability insurance with coverage at least as broad as Insurance Services Office form CG 00 01, in an amount not less than \$2,000,000 per occurrence, \$2,000,000 general aggregate, for bodily injury, personal injury, and property damage, and a \$2,000,000 completed operations aggregate. The policy must include contractual liability that has not been amended. Any endorsement restricting standard ISO "insured contract" language will not be accepted. This policy shall be endorsed to provide that City and its officers, officials, employees, agents and volunteers shall be additional insureds as respects ongoing and completed operations. This provision shall also apply to any umbrella/excess policies. The policy shall also be endorsed to provide that coverage provided by Builder shall be primary and any insurance or self-insurance procured or maintained by City shall not be required to contribute with it.

2. Automobile liability insurance. Builder shall maintain automobile liability insurance at least as broad as Insurance Services Office form CA 00 01 covering bodily injury and property damage for all activities of the Builder arising out of or in connection with Work to be performed under this Agreement, including coverage for any owned, hired, non-owned or rented vehicles, in an amount not less than \$1,000,000 combined single limit for each accident.

3. Workers' compensation insurance. Builder shall maintain Workers' Compensation Insurance (Statutory Limits) and Employer's Liability Insurance (with limits of at least \$1,000,000) for Builder's employees in accordance with the laws of the State of California, Section 3700 of the Labor Code In addition, Builder shall require each subcontractor to similarly maintain Workers' Compensation Insurance and Employer's Liability Insurance in accordance with the laws of the State of California, Section 3700 for all of the subcontractor's employees. The policy shall be endorsed to waive subrogation against City, its elected or appointed officers, officials, employees, agents and volunteers.

•

- 10. Attorney's Fees -In the event of any action arising out of or concerning interpretation or enforcement of this Agreement, the prevailing Party in any such proceedings shall be entitled to reasonable attorney's fees incurred, together with costs of the proceedings, and expert witness fees, if any.
- 11. Termination for Convenience-In the event the City directs Builder to terminate all of its work prior to Project completion, then an equitable settlement for work performed by Builder prior to such termination will be made with Builder for the work completed. Builder may also be entitled to prospective or lost profits, consequential damages, reliance damages, and nominal damages as appropriate under applicable California law.
- **12. Termination by Contractor**-Builder shall have the right to terminate its work on the Project upon the occurrence of any of the following:

1. Provided that the City has not commenced reasonable action to remove any order of a court within the 90 day period, the Project is stopped for 90 consecutive days, through no fault or act of Builder, any subcontractor, or any agent or employee of Builder or subcontractor, due to an issuance of an order of a court or other public authority having jurisdiction or due to an act of government, such as a declaration of a national emergency making material unavailable.

2. The City fails to perform any material obligation under the Agreement and fails to cure such default within 30 days, or the City has not commenced to cure such default within 30 days where such cure will require a reasonable period beyond 30 days and diligently prosecutes the same to completion, after receipt of notice from Builder stating the nature of such default(s).

Repeated suspensions by the City, other than such suspensions as are agreed to by Builder in writing, which in the aggregate unreasonably delay completion of the Project by Builder.

- 13. Severability-Any provision of this Agreement determined to be violation of any law applicable thereto shall be deemed revised to the extent necessary to bring it into compliance with applicable law, but that shall not affect the validity and enforceability of all other provisions hereof that are otherwise valid.
- 14. Governing Law and Exclusive Jurisdiction-This Agreement shall be deemed to have been made in and shall be interpreted under the laws of the State of California. Jurisdiction and venue are hereby agreed to be exclusively in the court of the county where the Project is located, State of California, and the parties hereby acknowledge agree that such jurisdiction and venue are proper and reasonable.
- **15. Entire Agreement and Integration**-This Agreement, any contract documents referenced, and the applicable Project specifications contain the entire understanding of the parties hereto with respect to the subject matter contained herein, and supersede all

prior and contemporaneous agreements, understandings, and negotiations and no evidence of prior agreements, understandings, and negotiations shall govern or be used to construe or modify this Agreement. No modification or alteration shall be deemed effective unless in writing and signed by the parties hereto.

Builder and City have carefully and completely read this entire Agreement, understand their rights and obligations contained therein, and certify that they sign having full and complete authority after having the opportunity to consult with their legal counsel. The parties agree that this agreement shall be recorded in the official records of the Imperial County Recorder's office.

Builder shall, at their sole expense, obtain all permits, including, but not limited to, any necessary encroachment permits.

IN WITNESS WHEREOF, the parties hereto set their hands this day of July 2017.

CITY: City of Imperial

By

Stefan T. Chatwin, City Manager

DEVELOPER: VR Cambria, Inc.

By Arene Prer.

ATTEST:

By City Clerk Debra Jackson